## Percent of Eligible Nonmetropolitan Medicare Beneficiaries Enrolled in Medicare Advantage Delaware, December 2009

## Percent Enrolled By County

No Enrollment

>0% - 5%

6% - 12%

13% - 57%

110th Congressional Districts

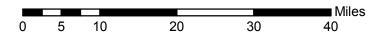
Metropolitan Counties

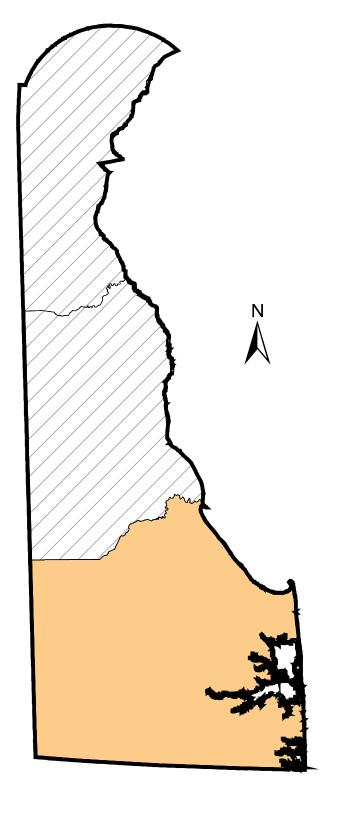
Source of data: Centers for Medicare and Medicaid Services (CMS) data, as of

December 2009.

Produced by: RUPRI Center for Rural

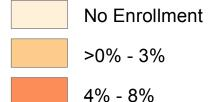
Health Policy Analysis, 2010. Cartography by: Nicole Vanosdel.





## Percent of Eligible Nonmetropolitan Medicare Beneficiaries Enrolled in Private Fee For Service in Delaware, December 2009

## Percent Enrolled By County







Source of data: Centers for Medicare and Medicaid Services (CMS) data, as of December 2009.

Produced by: RUPRI Center for Rural Health Policy Analysis, 2010. Cartography by: Nicole Vanosdel.

