Percent of Eligible Nonmetropolitan Medicare Beneficiaries Enrolled in Medicare Advantage in Illinois, December 2009



Percent Enrolled By County

No Enrollment

>0% - 5%

6% - 12%


13% - 57%

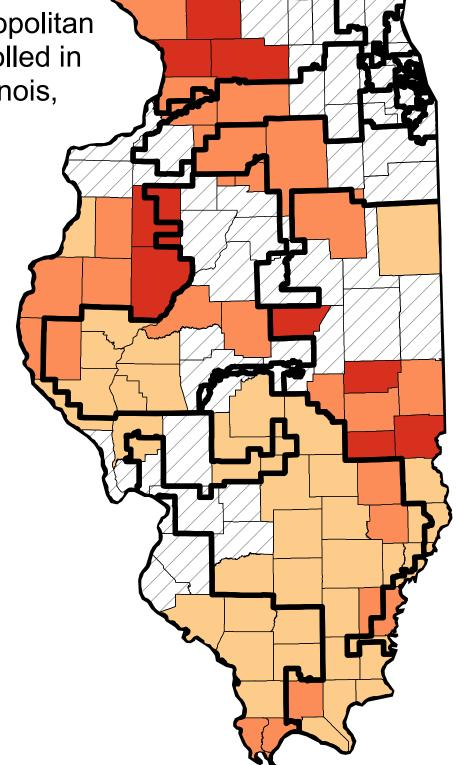
110th Congressional Districts

Metropolitan Counties

Source of data: Centers for Medicare and Medicaid Services (CMS) data, as of December 2009.

Produced by: RUPRI Center for Rural Health Policy Analysis, 2010. Cartography by: Nicole Vanosdel.

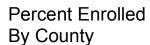




Percent of Eligible Nonmetropolitan Medicare Beneficiaries Enrolled in Private Fee For Service in Illinois,

December 2009





No Enrollment

>0% - 3%

4% - 8%

9% - 39%

110th Congressional Districts

Metropolitan Counties

Source of data: Centers for Medicare and Medicaid Services (CMS) data, as of December 2009.

Produced by: RUPRI Center for Rural Health Policy Analysis, 2010. Cartography by: Nicole Vanosdel.

