## Percent of Eligible NonmetropolitanMedicare Beneficiaries Enrolled in Medicare Advantage in Indiana, December 2009

Percent Enrolled By County

No Enrollment

>0% - 5%

6% - 12%

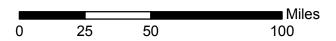
13% - 57%

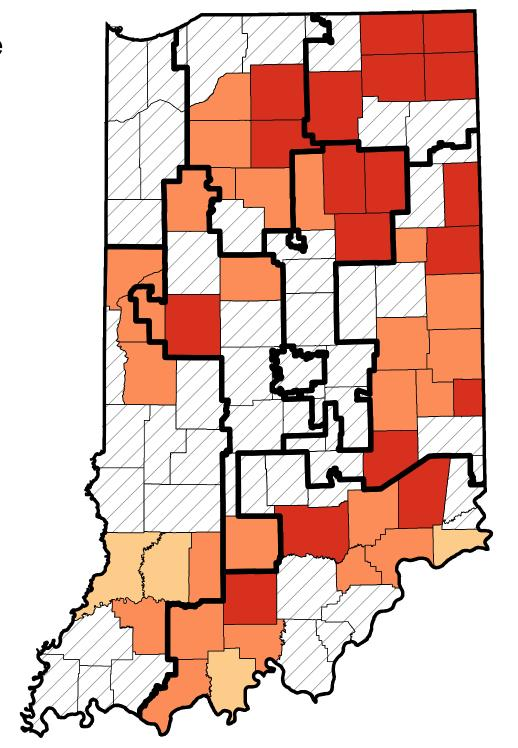
110th Congressional Districts

Metropolitan Counties

Source of data: Centers for Medicare and Medicaid Services (CMS) data, as of Decmeber 2009.

Produced by: RUPRI Center for Rural Health Policy Analysis, 2010. Cartography by: Nicole Vanosdel.

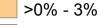




## Percent of Eligible NonmetropolitanMedicare Beneficiaries Enrolled in Private Fee For Service in Indiana, December 2009

Percent Enrolled By County







110th Congressional Districts

Metropolitan Counties

Source of data: Centers for Medicare and Medicaid Services (CMS) data, as of Decmeber 2009.

Produced by: RUPRI Center for Rural Health Policy Analysis, 2010. Cartography by: Nicole Vanosdel.

