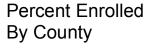
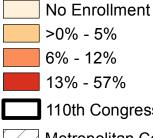
Percent of Eligible Nonmetropolitan **Medicare Beneficiaries** Enrolled in Medicare Advantage in New Mexico, December 2009





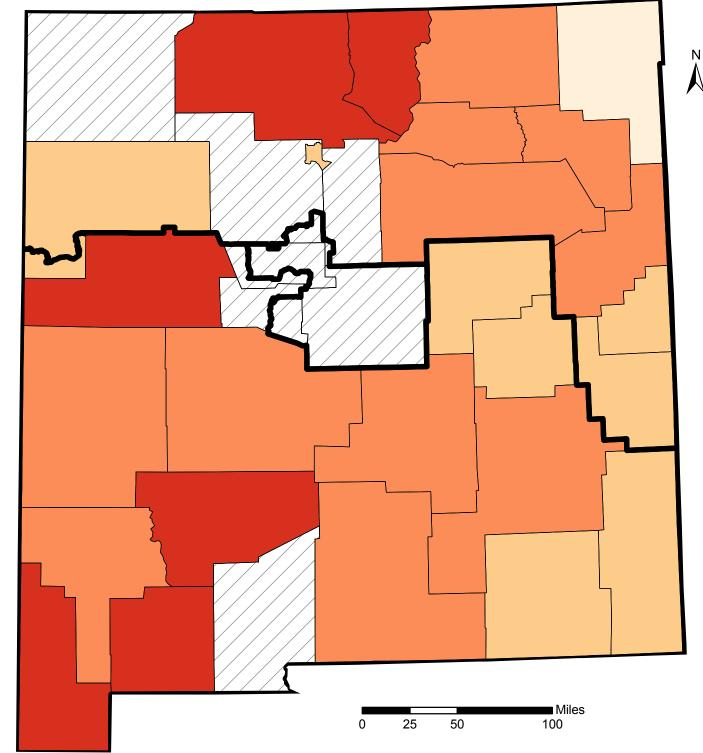
110th Congressional Districts



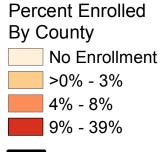
Metropolitan Counties

Source of data: Centers for Medicare and Medicaid Services (CMS) data, as of December 2009.

Produced by: RUPRI Center for Rural Health Policy Analysis, 2010. Cartography by: Nicole Vanosdel.



Percent of Eligible Nonmetropolitan **Medicare Beneficiaries** Enrolled in **Private Fee For Service** in New Mexico, December 2009





110th Congressional Districts



**Metropolitan Counties** 

Source of data: Centers for Medicare and Medicaid Services (CMS) data, as of December 2009.

Produced by: RUPRI Center for Rural Health Policy Analysis, 2010. Cartography by: Nicole Vanosdel.

