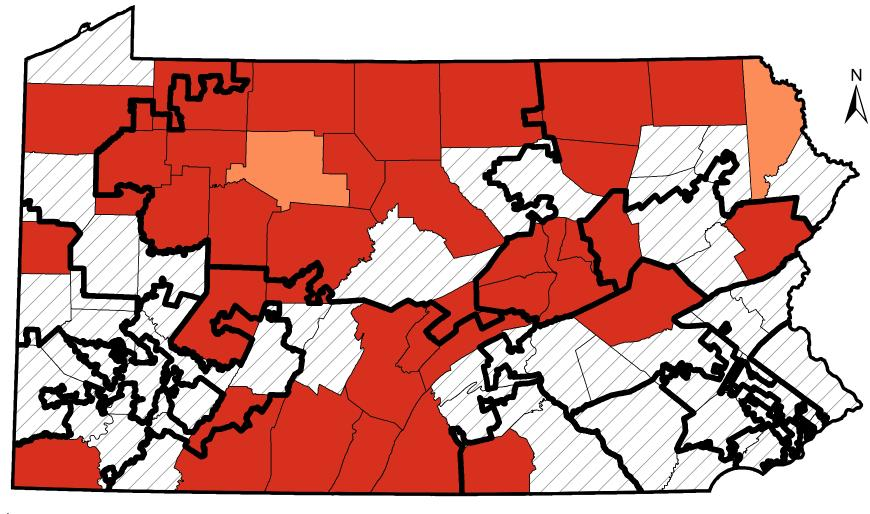
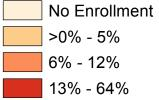
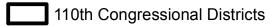
## Percent of Eligible Nonmetropolitan Medicare Beneficiaries Enrolled in Medicare Advantage in Pennsylvania, December 2009



Percent Enrolled By County





Metropolitan Counties

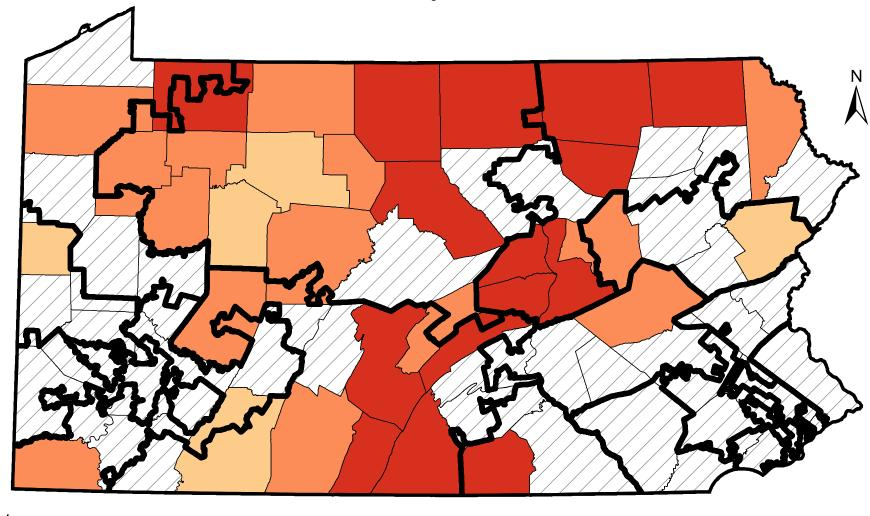


■ Miles

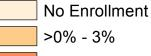
Source of data: Centers for Medicare and Medicaid Services (CMS) data, as of December 2009.

Produced by: RUPRI Center for Rural Health Policy Analysis, 2010. Cartography by: Nicole Vanosdel.

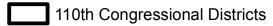
## Percent of Eligible Nonmetropolitan Medicare Beneficiaries Enrolled in Private Fee For Service in Pennsylvania, December 2009

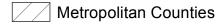



Percent Enrolled By County











Source of data: Centers for Medicare and Medicaid Services (CMS) data, as of December 2009.

Produced by: RUPRI Center for Rural Health Policy Analysis, 2010. Cartography by: Nicole Vanosdel.