



No Enrollment

>0% - 5%

6% - 12%

13% - 57%

110th Congressional Districts

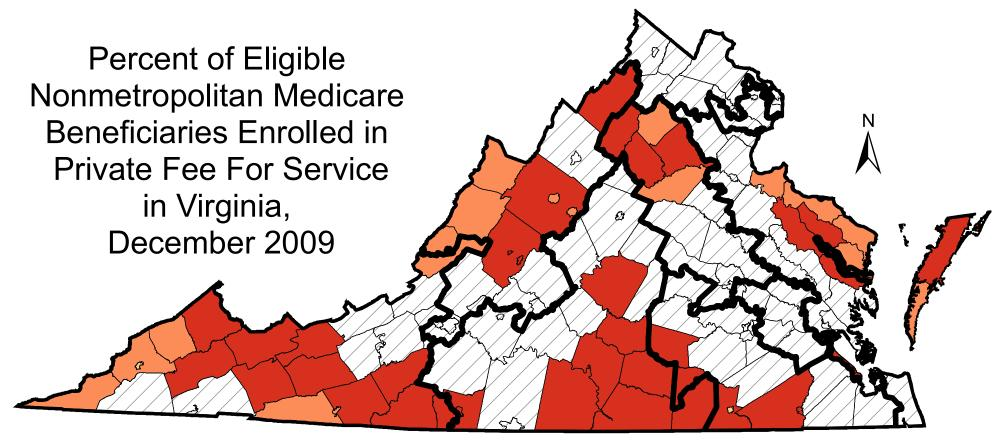
Metropolitan Counties

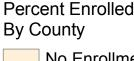


Source of data: Centers for Medicare and Medicaid Services (CMS) data, as of December 2009.

Produced by: RUPRI Center for Rural Health Policy Analysis, 2010.

Cartography by: Nicole Vanosdel.






No Enrollment

>0% - 3% 4% - 8%

9% - 39%

110th Congressional Districts

Metropolitan Counties



Source of data: Centers for Medicare and Medicaid Services (CMS) data, as of December 2009.

Produced by: RUPRI Center for Rural Health Policy Analysis, 2010.

Cartography by: Nicole Vanosdel.