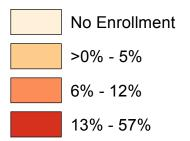
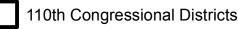
Percent of Eligible Nonmetropolitan Medicare Beneficiaries Enrolled in Medicare Advantage in Arizona, June 2009

Percent Enrolled By County



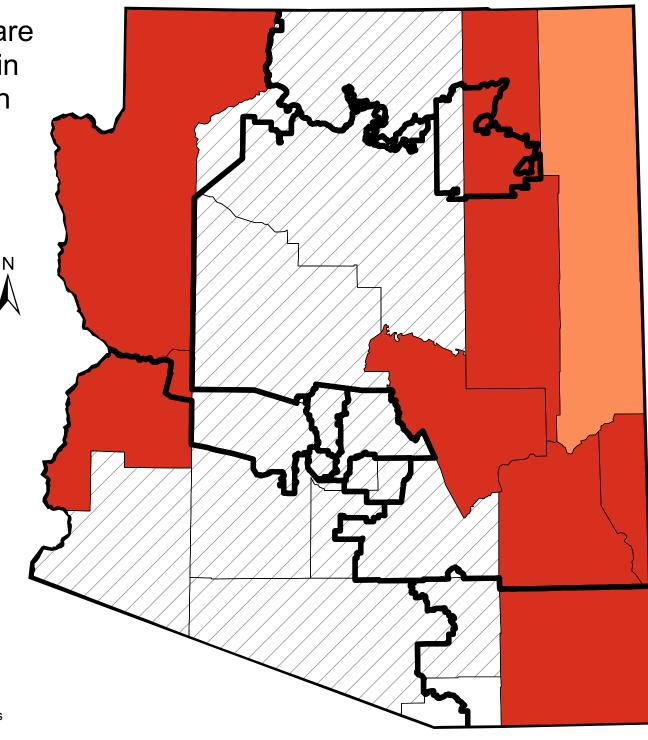


Metropolitan Counties

Source of data: Centers for Medicare and Medicaid Services (CMS) data, as of June 2009.

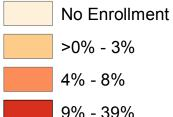
Produced by: RUPRI Center for Rural Health Policy Analysis, 2009. Cartography by: Nicole Vanosdel.





Percent of Eligible Nonmetropolitan Medicare **Beneficiaries Enrolled in** Private Fee For Service in Arizona, June 2009

Percent Enrolled By County



9% - 39%



110th Congressional Districts

Metropolitan Counties

Source of data: Centers for Medicare and Medicaid Services (CMS) data, as of June 2009.

Produced by: RUPRI Center for Rural Health Policy Analysis, 2009. Cartography by: Nicole Vanosdel.



