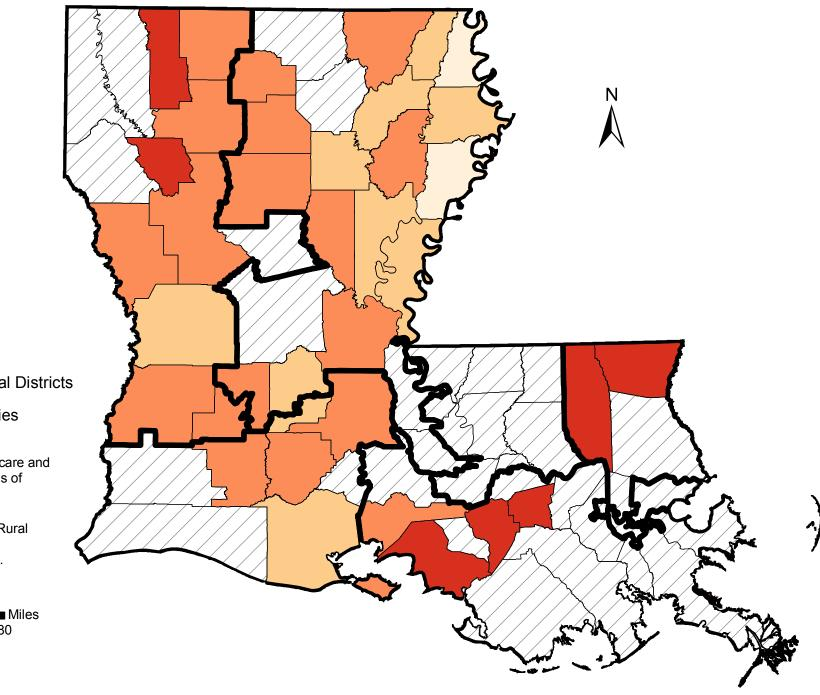
## Percent of Eligible Nonmetropolitan Medicare Beneficiaries Enrolled in Medicare Advantage in Louisiana, June 2009



## **Percent Enrolled** By County

No Enrollment

>0% - 5%

6% - 12%

13% - 57%

110th Congressional Districts

**Metropolitan Counties** 

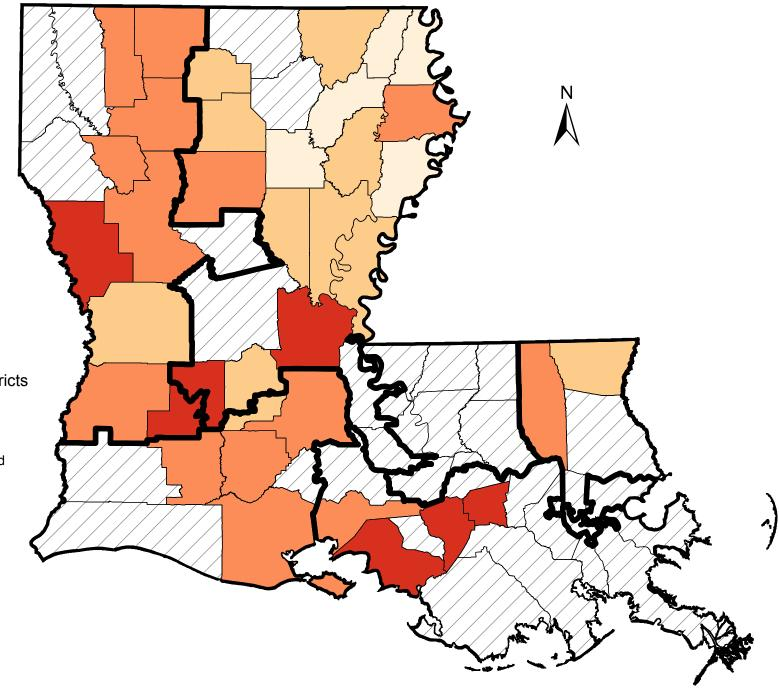
Source of data: Centers for Medicare and Medicaid Services (CMS) data, as of June 2009.

80

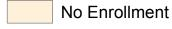
Produced by: RUPRI Center for Rural Health Policy Analysis, 2009. Cartography by: Nicole Vanosdel.

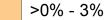
20

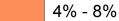
## Percent of Eligible Nonmetropolitan Medicare Beneficiaries Enrolled in Private Fee For Service in Louisiana, June 2009



## Percent Enrolled By County









Metropolitan Counties

Source of data: Centers for Medicare and Medicaid Services (CMS) data, as of June 2009.

Produced by: RUPRI Center for Rural Health Policy Analysis, 2009. Cartography by: Nicole Vanosdel.

