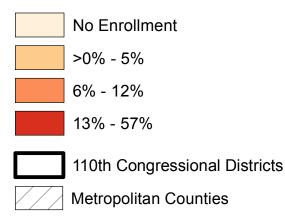

Percent of Eligible
Nonmetropolitan Medicare
Beneficiaries Enrolled in
Medicare Advantage
in Minnesota,
June 2009

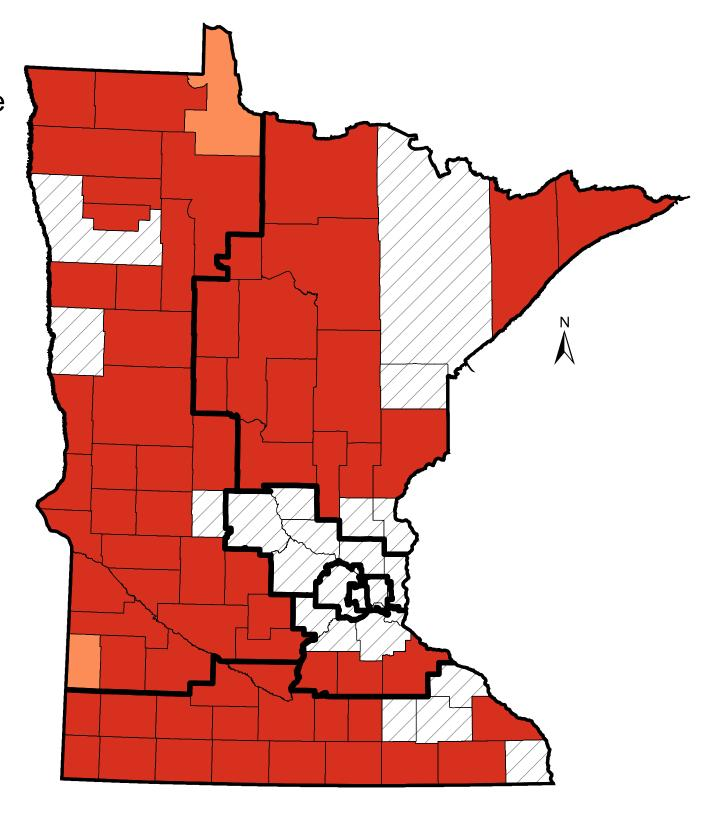
Percent Enrolled By County



Source of data: Centers for Medicare and Medicaid Services (CMS) data, as of June 2009.

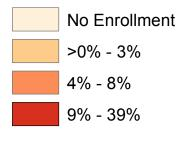
Produced by: RUPRI Center for Rural Health Policy Analysis, 2009. Cartography by: Nicole Vanosdel.

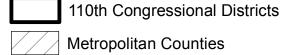




Percent of Eligible
Nonmetropolitan Medicare
Beneficiaries Enrolled in
Private Fee For Service
in Minnesota,
June 2009

Percent Enrolled By County





Source of data: Centers for Medicare and Medicaid Services (CMS) data, as of June 2009.

Produced by: RUPRI Center for Rural Health Policy Analysis, 2009. Cartography by: Nicole Vanosdel.

