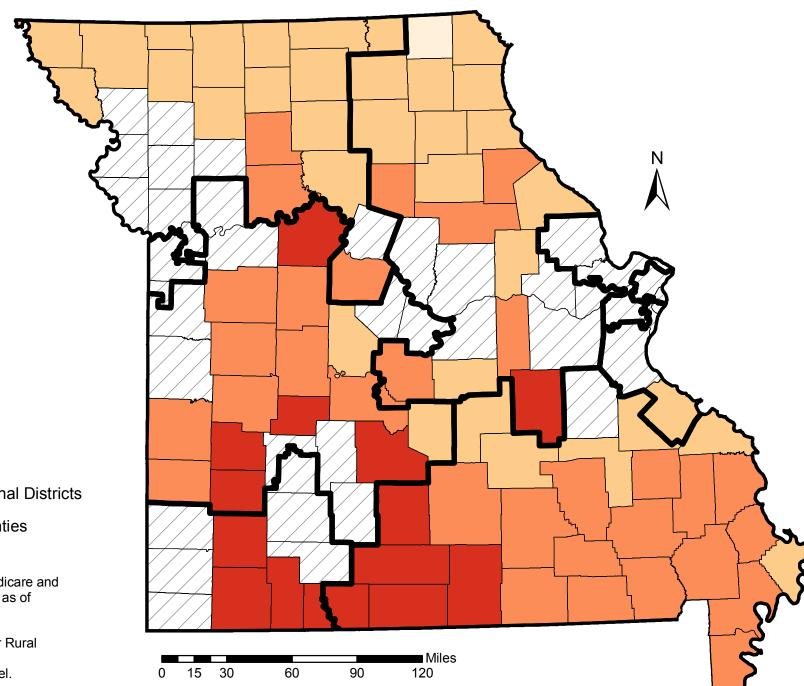
Percent of Eligible Nonmetropolitan Medicare Beneficiaries Enrolled in Medicare Advantage in Missouri, June 2009



Percent Enrolled By County

No Enrollment

>0% - 5%

6% - 12%

13% - 57%

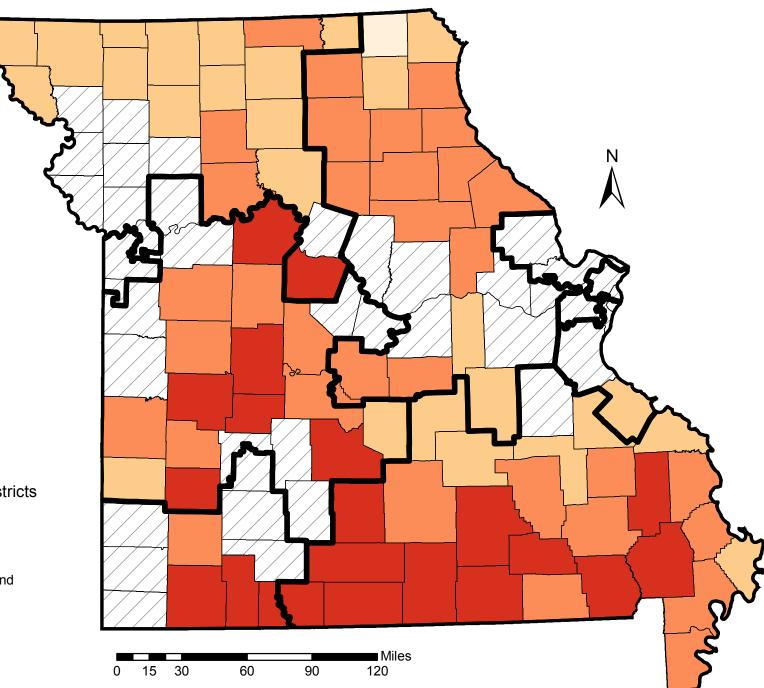
110th Congressional Districts

Metropolitan Counties

Source of data: Centers for Medicare and Medicaid Services (CMS) data, as of June 2009.

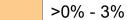
Produced by: RUPRI Center for Rural Health Policy Analysis, 2009. Cartography by: Nicole Vanosdel.

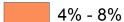
Percent of Eligible Nonmetropolitan Medicare Beneficiaries Enrolled in Private Fee For Service in Missouri, June 2009

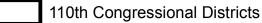


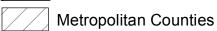
Percent Enrolled By County











Source of data: Centers for Medicare and Medicaid Services (CMS) data, as of June 2009.

Produced by: RUPRI Center for Rural Health Policy Analysis, 2009. Cartography by: Nicole Vanosdel.