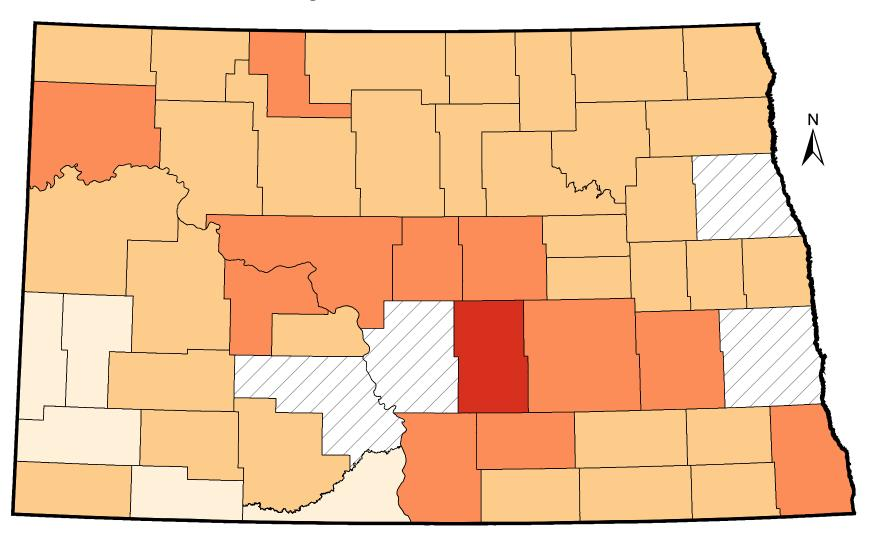
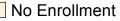
Percent of Eligible Medicare Beneficiaries Enrolled in Medicare Advantage in North Dakota, June 2009



Percent Enrolled By County




>0% - 5%

6% - 12%

13% - 57%

110th Congressional Districts

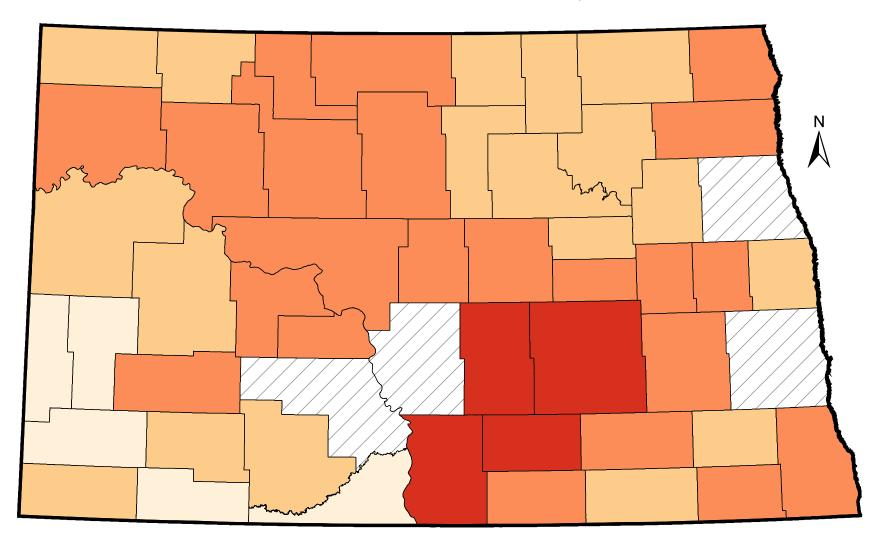
Metropolitan Counties



Source of data: Centers for Medicare and Medicaid Services (CMS) data, as of June 2009.

Produced by: RUPRI Center for Rural Health Policy Analysis, 2009. Cartography by: Nicole Vanosdel.

Percent of Eligible Medicare Beneficiaries Enrolled in Private Fee For Service in North Dakota, June 2009



Percent Enrolled By County

No Enrollment


>0% - 3%

4% - 8%

9% - 39%

110th Congressional Districts

Metropolitan Counties



Source of data: Centers for Medicare and Medicaid Services (CMS) data, as of June 2009.

Produced by: RUPRI Center for Rural Health Policy Analysis, 2009. Cartography by: Nicole Vanosdel.