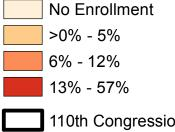
Percent of Eligible Nonmetropolitan Medicare Beneficiaries Enrolled in Medicare Advantage in New Hampshire, June 2009


Percent Enrolled By County

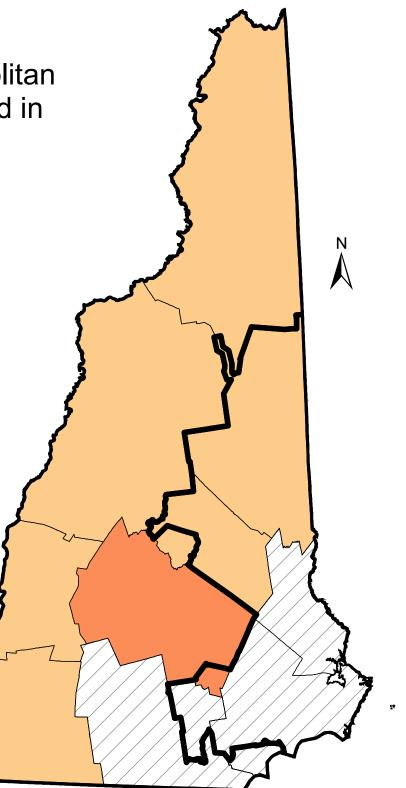


- 110th Congressional Districts
- **Metropolitan Counties**

Source of data: Centers for Medicare and Medicaid Services (CMS) data, as of June 2009.

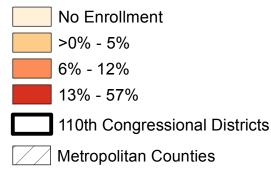
Produced by: RUPRI Center for Rural Health Policy Analysis, 2009. Cartography by: Nicole Vanosdel.





Percent of Eligible Nonmetropolitan Medicare Beneficiaries Enrolled in Private Fee For Service in New Hampshire, June 2009

Percent Enrolled By County



Source of data: Centers for Medicare and Medicaid Services (CMS) data, as of June 2009.

Produced by: RUPRI Center for Rural Health Policy Analysis, 2009. Cartography by: Nicole Vanosdel.

