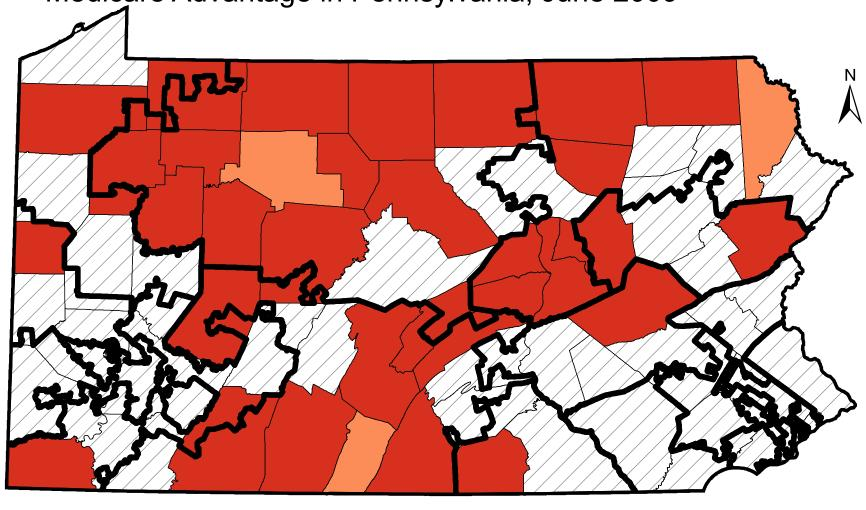
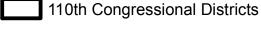
Percent of Eligible Nonmetropolitan Medicare Beneficiaries Enrolled in Medicare Advantage in Pennsylvania, June 2009

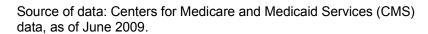


Percent Enrolled By County





Metropolitan Counties



60

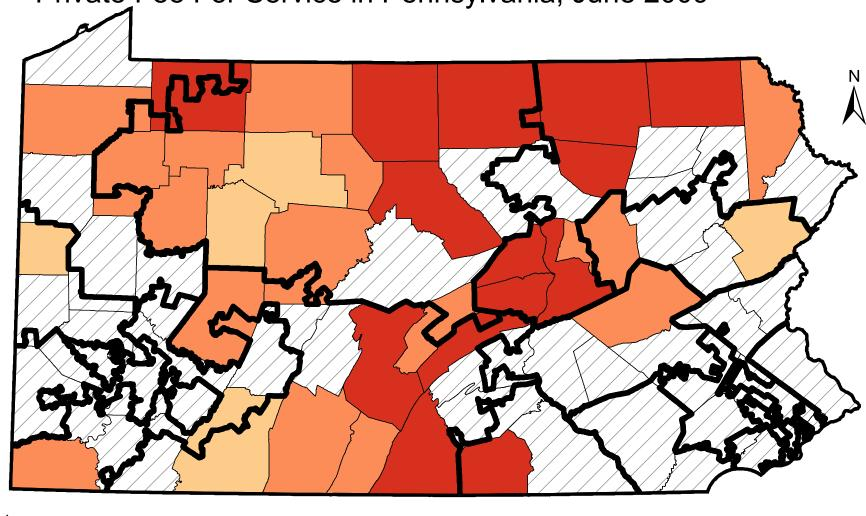
30

■ Miles

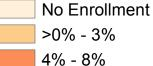
120

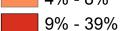
Produced by: RUPRI Center for Rural Health Policy Analysis, 2009. Cartography by: Nicole Vanosdel.

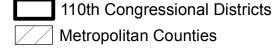
Percent of Eligible Nonmetropolitan Medicare Beneficiaries Enrolled in Private Fee For Service in Pennsylvania, June 2009




Percent Enrolled By County









Source of data: Centers for Medicare and Medicaid Services (CMS) data, as of June 2009.

Produced by: RUPRI Center for Rural Health Policy Analysis, 2009. Cartography by: Nicole Vanosdel.