## Percent of Eligible Nonmetropolitan Medicare Beneficiaries Enrolled in Medicare Advantage in Utah, June 2009

## Percent Enrolled By County

No Enrollment

>0% - 5%

6% - 12%

13% - 57%


110th Congressional Districts

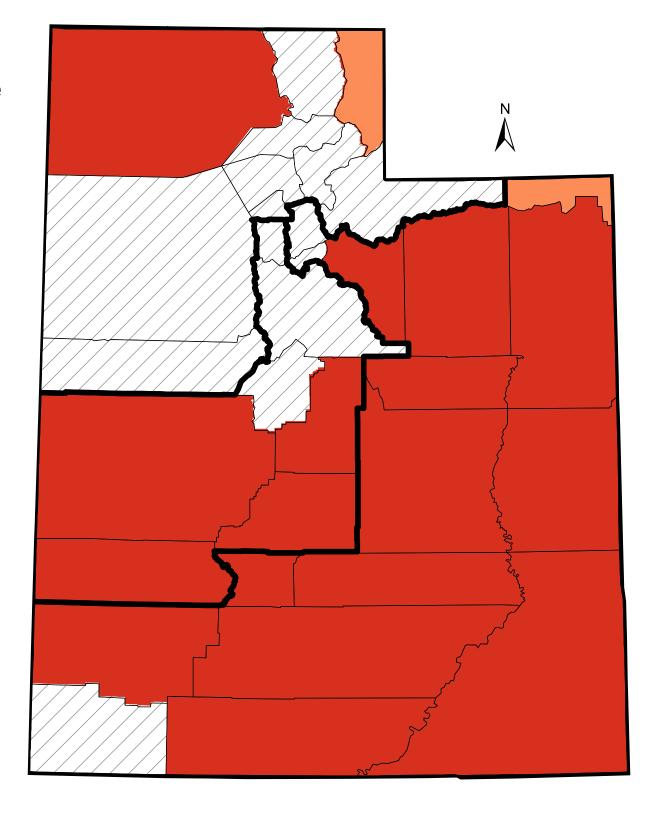
Metropolitan Counties

Source of data: Centers for Medicare and Medicaid Services (CMS) data, as of June 2009.

Produced by: RUPRI Center for Rural

Health Policy Analysis, 2009. Cartography by: Nicole Vanosdel.

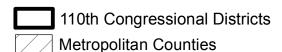




## Percent of Eligible Nonmetropolitan Medicare Beneficiaries Enrolled in Private Fee For Service in Utah, June 2009

## Percent Enrolled By County

No Enrollment >0% - 3% 4% - 8% 9% - 39%



Source of data: Centers for Medicare and Medicaid Services (CMS) data, as of June 2009.

Produced by: RUPRI Center for Rural Health Policy Analysis, 2009. Cartography by: Nicole Vanosdel.

