
Percent of Eligible Nonmetropolitan Medicare Beneficiaries Enrolled in Medicare Advantage in Vermont, June 2009

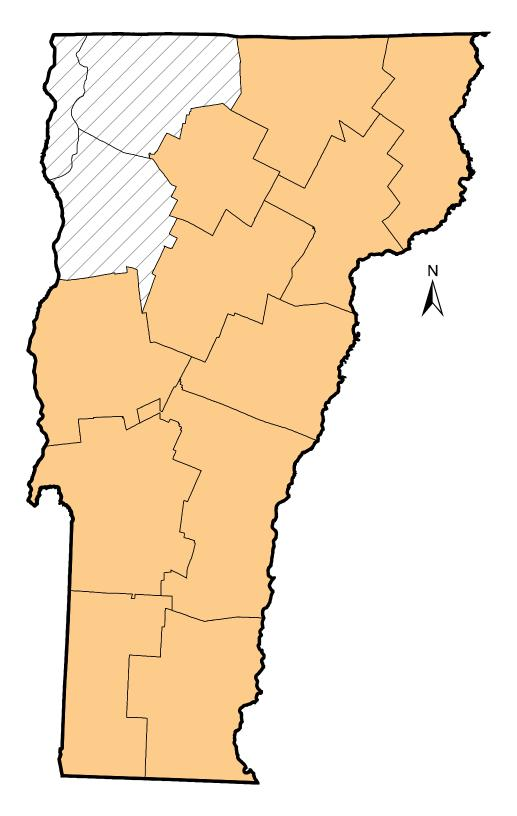
Percent Enrolled By County

No Enrollment
>0% - 5%
6% - 12%
13% - 57%
110th Congressional Districts
Metropolitan Counties

Source of data: Centers for Medicare and Medicaid Services (CMS) data, as of June 2009.

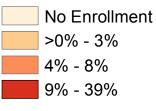
Produced by: RUPRI Center for Rural Health Policy Analysis, 2009. Cartography by: Nicole Vanosdel.





Percent of Eligible Nonmetropolitan Medicare Beneficiaries Enrolled in Private Fee For Service in Vermont, June 2009

Percent Enrolled By County





110th Congressional Districts Metropolitan Counties

Source of data: Centers for Medicare and Medicaid Services (CMS) data, as of June 2009.

Produced by: RUPRI Center for Rural Health Policy Analysis, 2009. Cartography by: Nicole Vanosdel.

