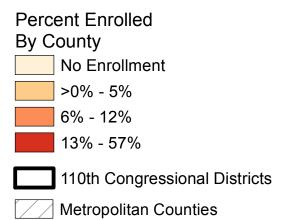
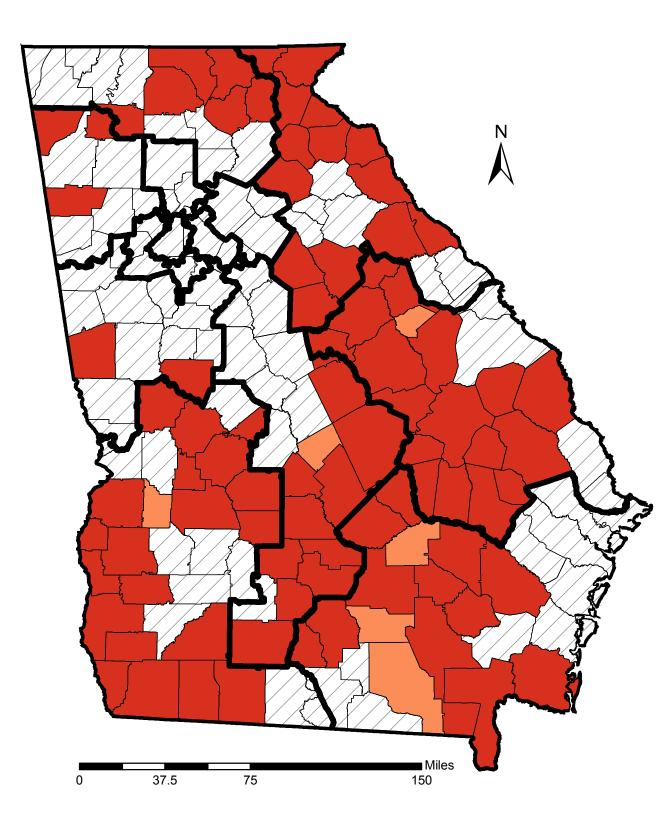
Percent of Eligible
Nonmetropolitan Medicare
Beneficiaries Enrolled in
Medicare Advantage
in Georgia,
June 2010




Source of data: Centers for Medicare and Medicaid Services (CMS) data, as of June 2010.

Produced by: RUPRI Center for Rural Health Policy Analysis, 2010. Cartography by: Nicole Vanosdel.



Percent of Eligible
Nonmetropolitan Medicare
Beneficiaries Enrolled in
Private Fee For Service
in Georgia,
June 2010



No Enrollment

>0% - 3%

4% - 8%

9% - 39%

110th Congressional Districts

// Metropolitan Counties

Source of data: Centers for Medicare and Medicaid Services (CMS) data, as of June 2010.

Produced by: RUPRI Center for Rural

Health Policy Analysis, 2010. Cartography by: Nicole Vanosdel.

