




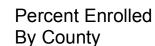
Metropolitan Counties

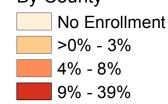
Source of data: Centers for Medicare and Medicaid Services (CMS) data, as of June 2010.

Produced by: RUPRI Center for Rural Health Policy Analysis, 2010. Cartography by: Nicole Vanosdel.



Percent of Eligible Nonmetropolitan Medicare **Beneficiaries Enrolled in** Medicare Advantage in Idaho, June 2010 Ν






110th Congressional Districts

Metropolitan Counties

Source of data: Centers for Medicare and Medicaid Services (CMS) data, as of June 2010.

Produced by: RUPRI Center for Rural Health Policy Analysis, 2010. Cartography by: Nicole Vanosdel.



Percent of Eligible Nonmetropolitan Medicare **Beneficiaries Enrolled in Private Fee For Service** in Idaho, June 2010 Ν