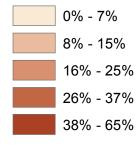
Percent of Eligible Medicare Nonmetropolitan Beneficiaries Enrolled in Medicare Advantage in Alabama,June 2011

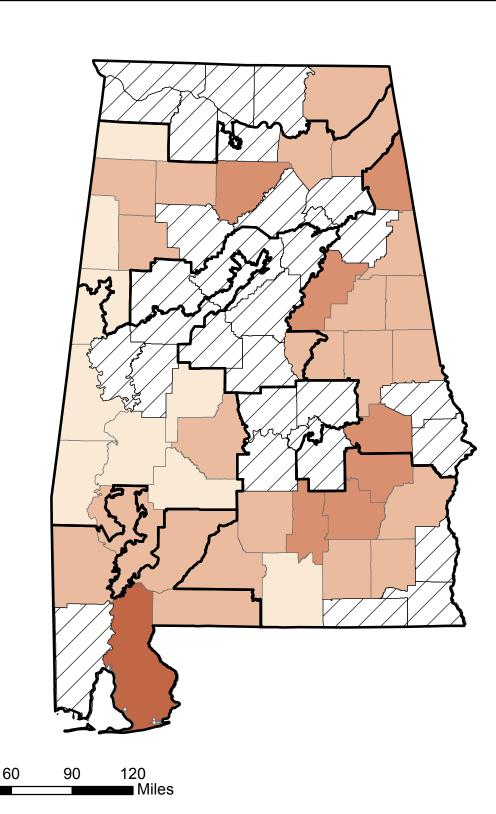
Legend



Congressional Districts Metropolitan Counties

Percent Enrolled by County





Source of data: Centers for Medicare and Medicaid Services (CMS) data, as of June 2011.

Produced by: RUPRI Center for Rural Health Policy Analysis, 2011. Cartography by: Jessica Martin

30

15

0

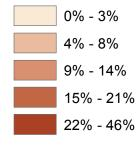
Percent of Eligible Medicare Nonmetropolitan Beneficiaries Enrolled in Preferred Provider Organizations in Alabama, June 2011

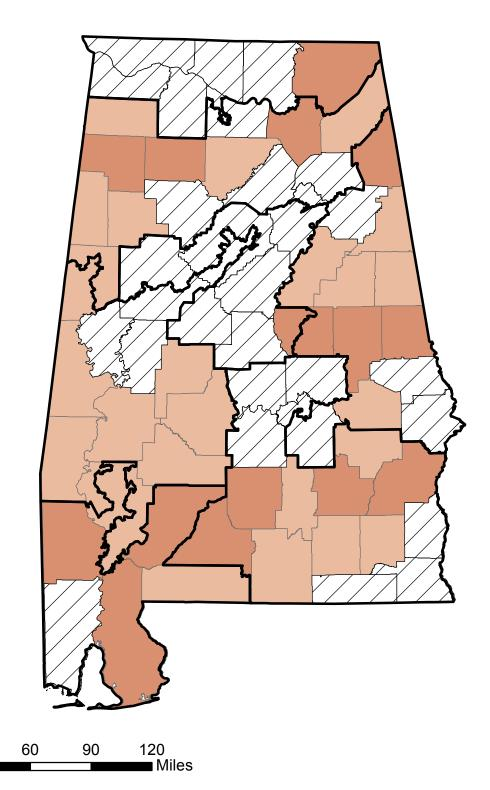
Legend



Congressional Districts Metropolitan Counties

Percent Enrolled by County





Source of data: Centers for Medicare and Medicaid Services (CMS) data, as of June 2011.

Produced by: RUPRI Center for Rural Health Policy Analysis, 2011. Cartography by: Jessica Martin

30

15