Percent of Eligible Medicare Nonmetropolitan Beneficiaries Enrolled in Medicare Advantage in Idaho, June 2011

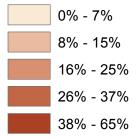
Legend

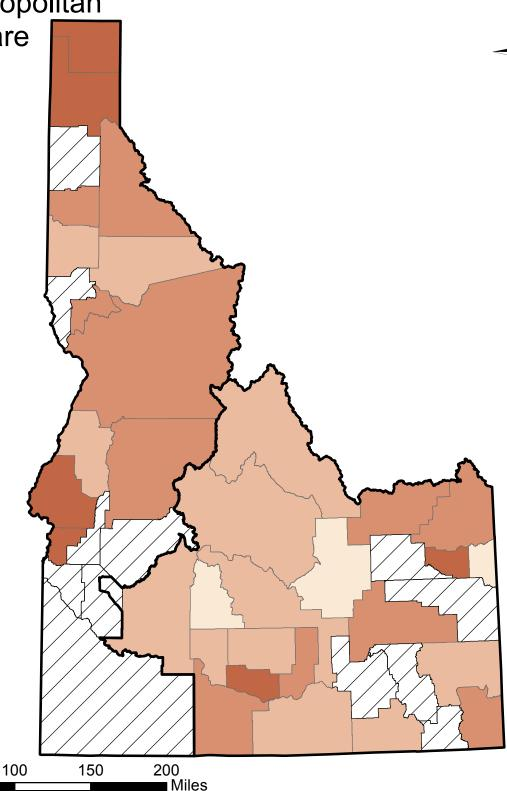


Congressional Districts

Metropolitan Counties

Percent Enrolled by County





Source of data: Centers for Medicare and Medicaid Services (CMS) data, as of June 2011.

Produced by: RUPRI Center for Rural Health Policy Analysis, 2011. Cartography by: Jessica Martin

25

50

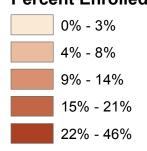
Percent of Eligible Medicare Nonmetropolitan Beneficiaries Enrolled in Preferred Provider Organizations in Idaho, June 2011

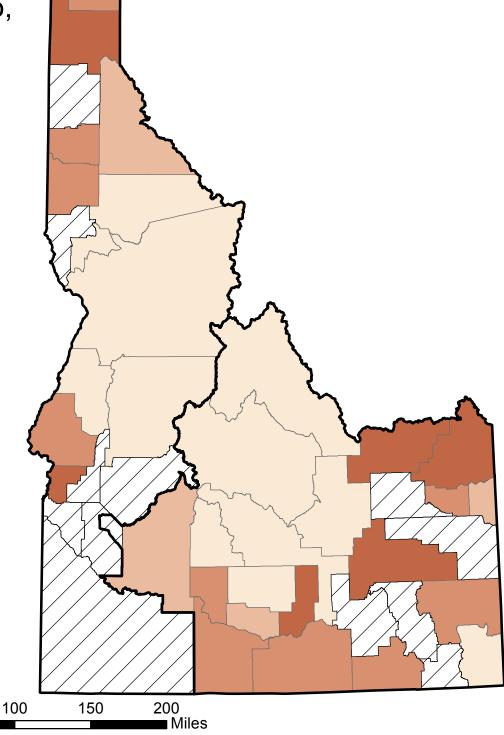
Legend



Congressional Districts

Metropolitan Counties
Percent Enrolled by County





Source of data: Centers for Medicare and Medicaid Services (CMS) data, as of June 2011.

Produced by: RUPRI Center for Rural Health Policy Analysis, 2011. Cartography by: Jessica Martin

25

50