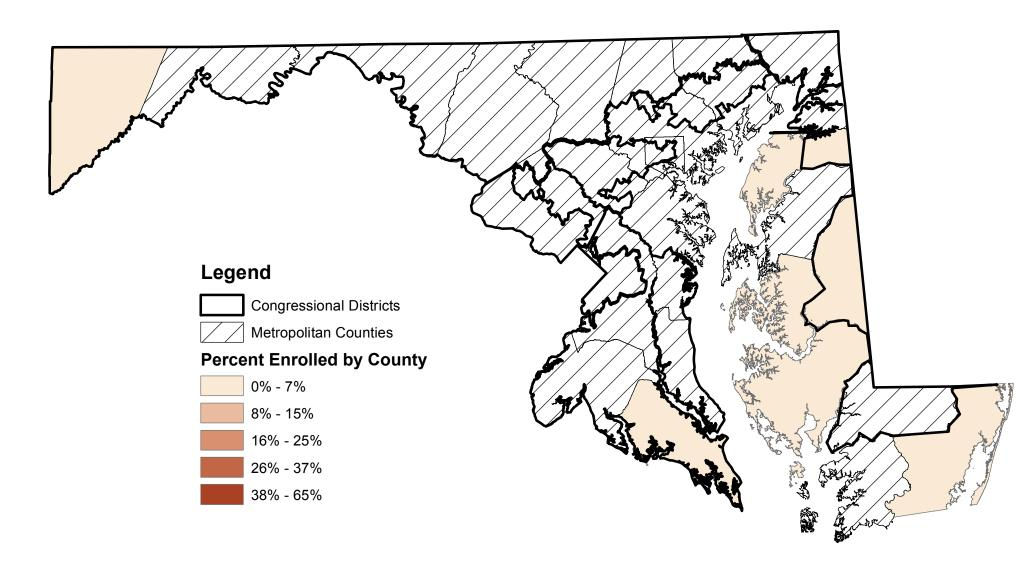
## Percent of Eligible Medicare Nonmetropolitan Beneficiaries Enrolled in Medicare Advantage in Maryland, June 2011



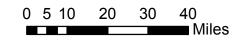


Source of data: Centers for Medicare and Medicaid Services (CMS) data, as of June 2011.

Produced by: RUPRI Center for Rural Health Policy

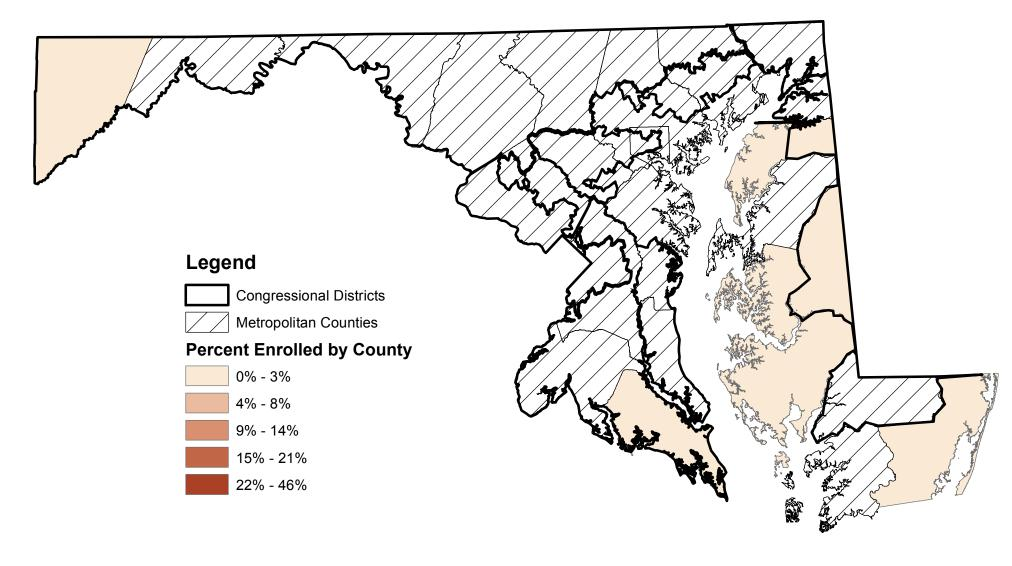
Analysis, 2011.

Cartography by: Jessica Martin



## Percent of Eligible Medicare Nonmetropolitan Beneficiaries Enrolled in Preferred Provider Organizations in Maryland, June 2011





Source of data: Centers for Medicare and Medicaid Services (CMS) data, as of June 2011.

Produced by: RUPRI Center for Rural Health Policy

Analysis, 2011.

Cartography by: Jessica Martin

