Legend

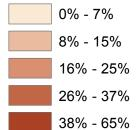
Congressional Districts

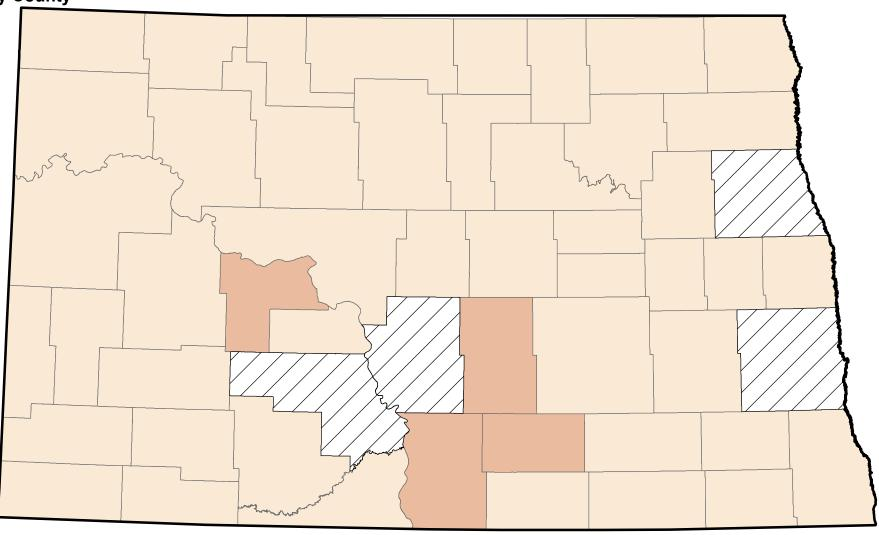
Metropolitan Counties

Percent of Eligible Medicare Nonmetropolitan Beneficiaries Enrolled in Medicare Advantage in North Dakota, June 2011



Percent Enrolled by County





Source of data: Centers for Medicare and Medicaid Services (CMS) data, as of June 2011.

Produced by: RUPRI Center for Rural Health Policy

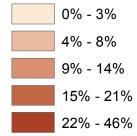
Analysis, 2011.

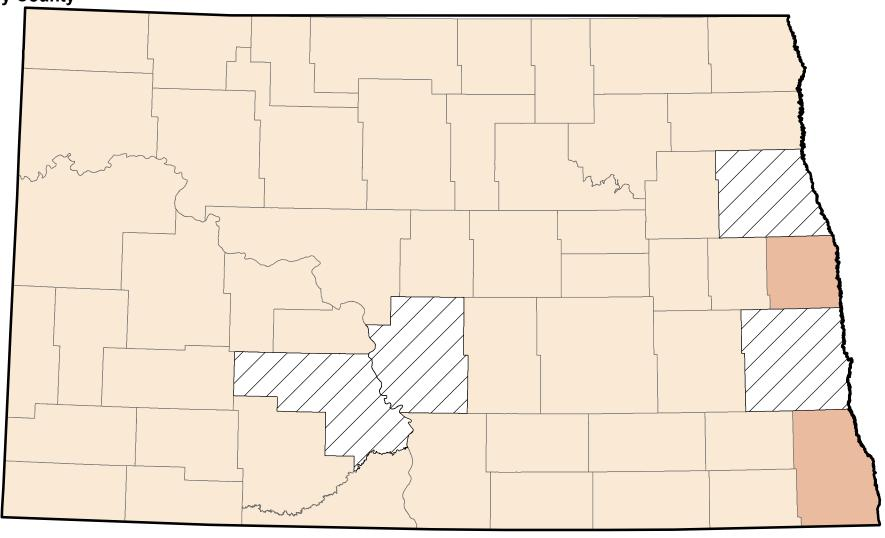
Cartography by: Jessica Martin



Legend Percent of Eligible Medicare Nonmetropolitan Congressional Districts Beneficiaries Enrolled in Preferred Provider Organizations → in North Dakota, June 2011

Percent Enrolled by County





Source of data: Centers for Medicare and Medicaid Services (CMS) data, as of June 2011.

Produced by: RUPRI Center for Rural Health Policy

Analysis, 2011.

Cartography by: Jessica Martin

