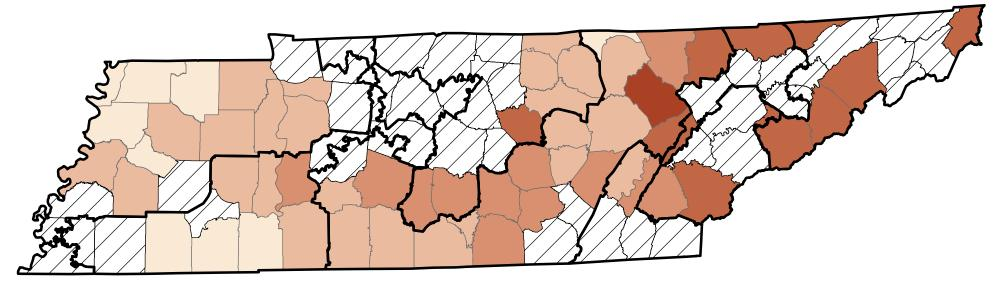
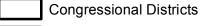


Percent of Eligible Medicare Nonmetropolitan Beneficiaries Enrolled in Medicare Advantage in Tennessee, June 2011

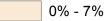


Legend





Percent Enrolled by County

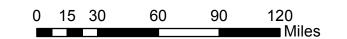


Source of data: Centers for Medicare and Medicaid Services (CMS) data, as of June 2011.

Produced by: RUPRI Center for Rural Health Policy

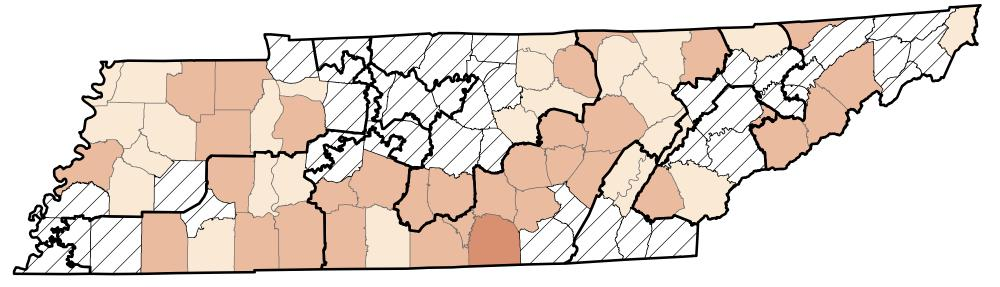
Analysis, 2011.

Cartography by: Jessica Martin

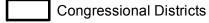


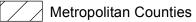
Percent of Eligible Medicare Nonmetropolitan Beneficiaries Enrolled in Preferred Provider Organizations in Tennessee, June 2011



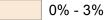








Percent Enrolled by County



Source of data: Centers for Medicare and Medicaid Services (CMS) data, as of June 2011.

Produced by: RUPRI Center for Rural Health Policy

Analysis, 2011.

Cartography by: Jessica Martin

