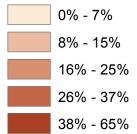
Percent of Eligible Medicare Nonmetropolitan Beneficiaries Enrolled in Medicare Advantage in West Virginia,June 2011



Congressional Districts

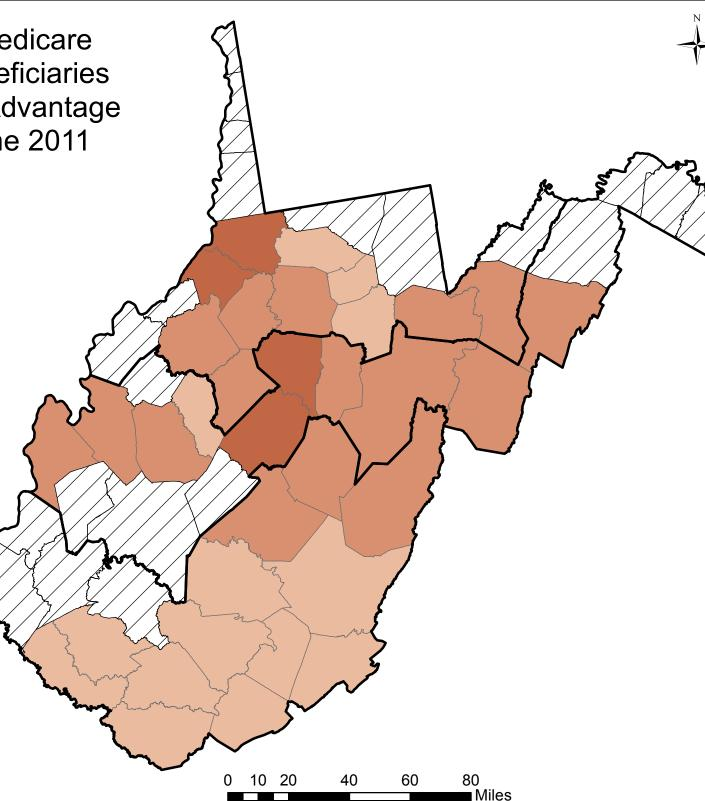
Metropolitan Counties

## Percent Enrolled by County



Source of data: Centers for Medicare and Medicaid Services (CMS) data, as of June 2011.

Produced by: RUPRI Center for Rural Health Policy Analysis, 2011. Cartography by: Jessica Martin



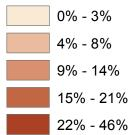
Percent of Eligible Medicare Nonmetropolitan Beneficiaries Enrolled in Preferred Provider Organizations in West Virginia, June 2011

## Legend

Congressional Districts

Metropolitan Counties

## Percent Enrolled by County



Source of data: Centers for Medicare and Medicaid Services (CMS) data, as of June 2011.

Produced by: RUPRI Center for Rural Health Policy Analysis, 2011. Cartography by: Jessica Martin

