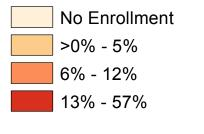


Percent of Eligible Nonmetropolitan Medicare Beneficiaries Enrolled in Medicare Advantage in Alabama, March 2010

## Percent Enrolled By County



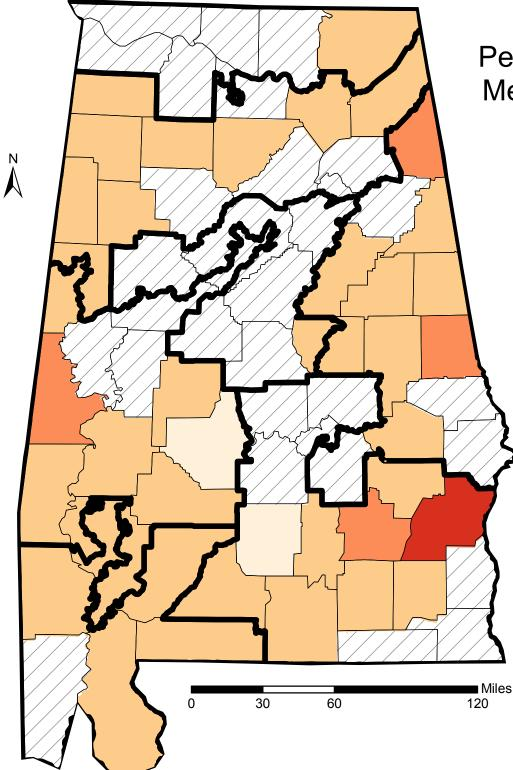
110th Congressional Districts

Metropolitan Counties

Source of data: Centers for Medicare and Medicaid Services (CMS) data, as of March 2010.

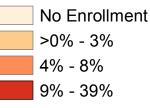
Produced by: RUPRI Center for Rural Health Policy Analysis, 2010.

Cartography by: Nicole Vanosdel.



Percent of Eligible Nonmetropolitan Medicare Beneficiaries Enrolled in Private Fee For Service in Alabama, March 2010

## Percent Enrolled By County



110th Congressional Districts

Metropolitan Counties

Source of data: Centers for Medicare and Medicaid Services (CMS) data, as of March 2010.

Produced by: RUPRI Center for Rural Health Policy Analysis, 2010.

Cartography by: Nicole Vanosdel.