

Percent of Eligible Nonmetropolitan Medicare **Beneficiaries Enrolled in** Medicare Advantage in Minnesota, March 2010

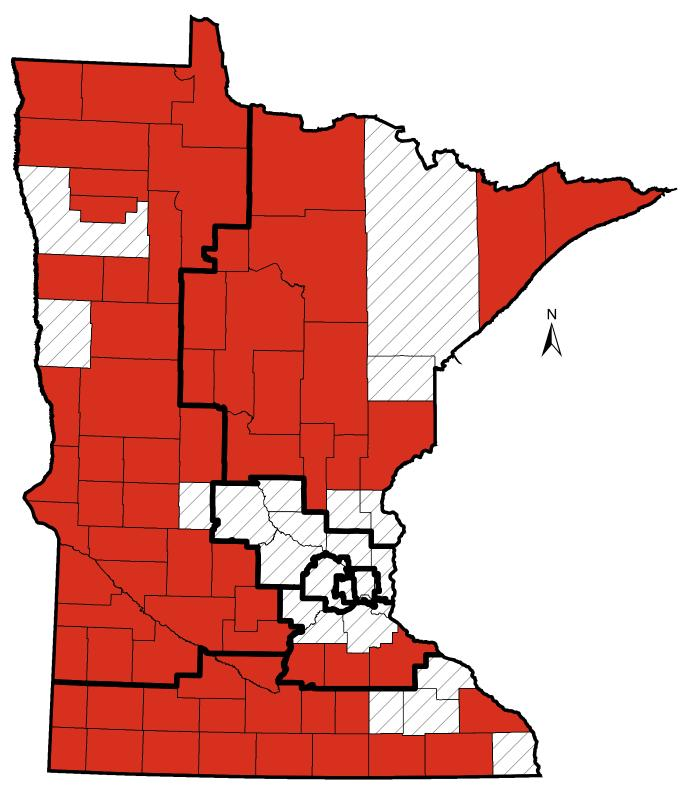
## Percent Enrolled By County



Source of data: Centers for Medicare and Medicaid Services (CMS) data, as of March 2010.

Produced by: RUPRI Center for Rural Health Policy Analysis, 2010. Cartography by: Nicole Vanosdel.





Percent of Eligible Nonmetropolitan Medicare Beneficiaries Enrolled in Private Fee For Service in Minnesota, March 2010

## Percent Enrolled By County

No Enrollment
>0% - 3%
4% - 8%
9% - 39%

110th Congressional Districts

Metropolitan Counties

Source of data: Centers for Medicare and Medicaid Services (CMS) data, as of March 2010.

Produced by: RUPRI Center for Rural Health Policy Analysis, 2010. Cartography by: Nicole Vanosdel.

