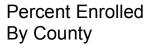
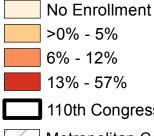
Percent of Eligible Nonmetropolitan **Medicare Beneficiaries** Enrolled in Medicare Advantage in New Mexico, March 2010





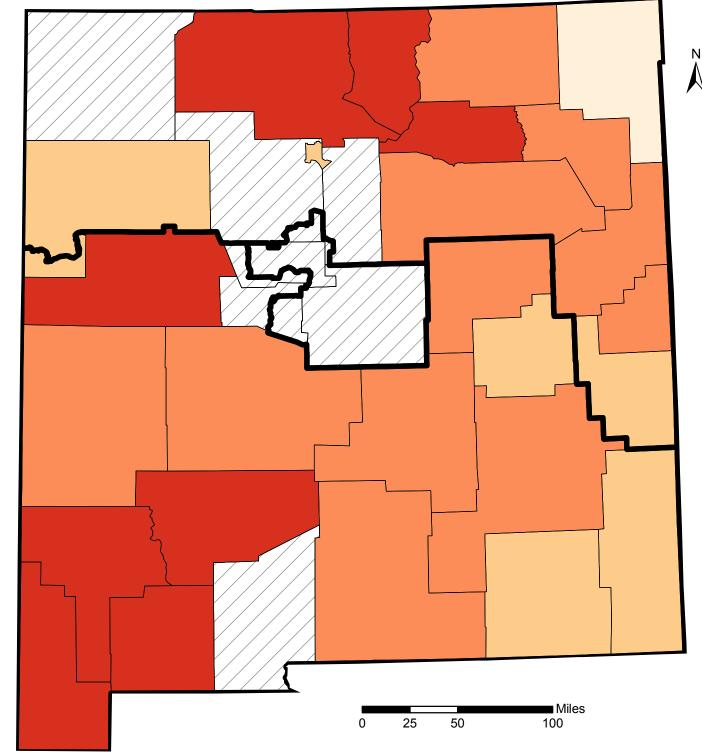
110th Congressional Districts



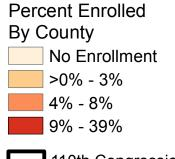
Metropolitan Counties

Source of data: Centers for Medicare and Medicaid Services (CMS) data, as of March 2010.

Produced by: RUPRI Center for Rural Health Policy Analysis, 2010. Cartography by: Nicole Vanosdel.



Percent of Eligible Nonmetropolitan Medicare Beneficiaries Enrolled in Private Fee For Service in New Mexico, March 2010



110th Congressional Districts



Metropolitan Counties

Source of data: Centers for Medicare and Medicaid Services (CMS) data, as of March 2010.

Produced by: RUPRI Center for Rural Health Policy Analysis, 2010. Cartography by: Nicole Vanosdel.

