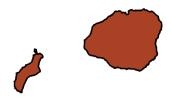
Percent of Eligible Medicare Non-Metropolitan Beneficiaries Enrolled in Medicare Advantage and other Prepaid Plans: Hawaii, March 2016





Legend

113th Congressional Districts

Metropolitan counties

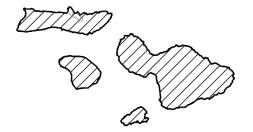
Percent Enrolled by County

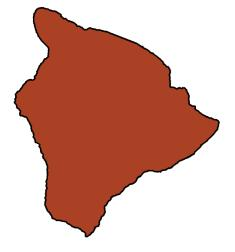
Less than 5% 5% - 14.9%

15% - 24.9%

25% - 29.9%

30% - 68%





Source of data: Centers for Medicare and

Medicaid Services (CMS) data, as of March 2016.

Produced by: RUPRI Center for Rural Health

Policy Analysis, 2016