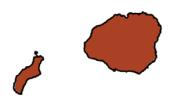
Percent of Eligible Medicare Non-Metropolitan Beneficiaries Enrolled in Medicare Advantage and other Prepaid Plans: Hawaii, March 2018





Legend

115th Congressional Districts

// Metropolitan counties

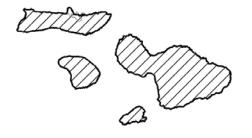
Percent Enrolled by County

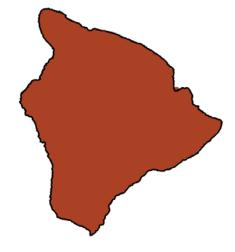
Less than 5%

5% - 14.9% 15% - 24.9%

25% - 29.9%

30% - 72%





Source of data: Centers for Medicare and

Medicaid Services (CMS) data, as of March 2018.

Produced by: RUPRI Center for Rural Health

Policy Analysis, 2018