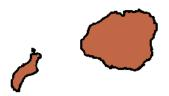

## Percent of Eligible Medicare Non-Metropolitan Beneficiaries Enrolled in Medicare Advantage and other Prepaid Plans: Hawaii, March 2022







## Legend

117<sup>th</sup> Congressional Districts

// Metropolitan counties

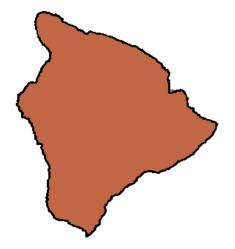
Percent Enrolled by County

Less than 10%

10% - 24.9% 25% - 34.9%

35% - 44.9%

45% or more



Source of data: Centers for Medicare and

Medicaid Services (CMS) data, as of March 2022.

Produced by: RUPRI Center for Rural Health

Policy Analysis, 2022