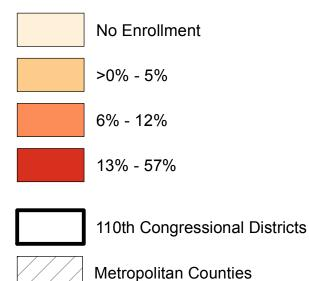
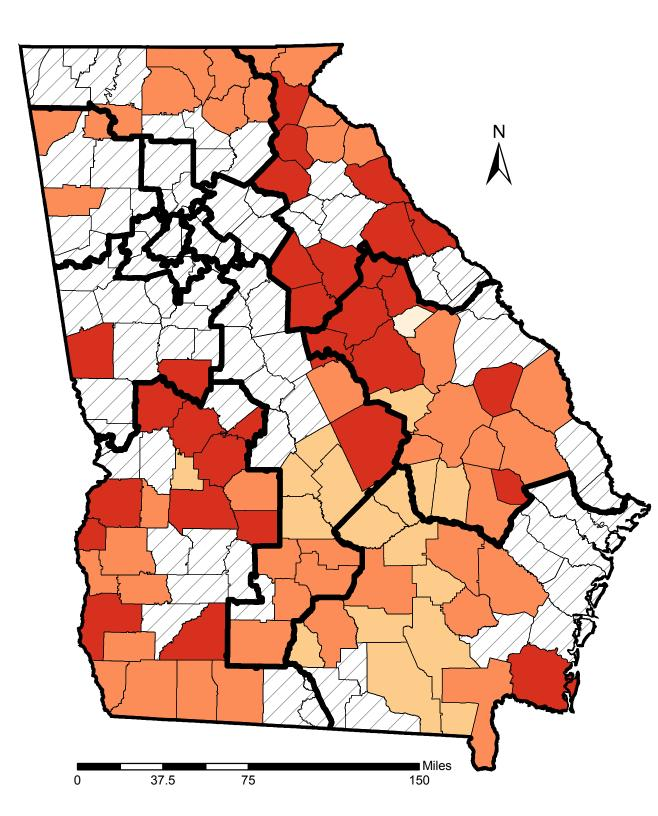
Percent of Eligible
Nonmetropolitan Medicare
Beneficiaries Enrolled in
Medicare Advantage
in Georgia,
September 2009

## Percent Enrolled By County



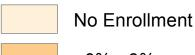
Source of data: Centers for Medicare and Medicaid Services (CMS) data, as of September 2009.

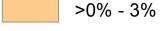
Produced by: RUPRI Center for Rural Health Policy Analysis, 2009. Cartography by: Nicole Vanosdel.




Percent of Eligible
Nonmetropolitan Medicare
Beneficiaries Enrolled in
Private Fee For Service
in Georgia,
September 2009

## Percent Enrolled By County













Source of data: Centers for Medicare and Medicaid Services (CMS) data, as of September 2009.

Produced by: RUPRI Center for Rural Health Policy Analysis, 2009. Cartography by: Nicole Vanosdel.

