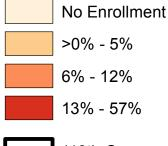
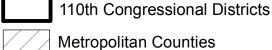
## Percent of Eligible NonmetropolitanMedicare Beneficiaries Enrolled in Medicare Advantage in Indiana, September 2009


## Percent Enrolled By County

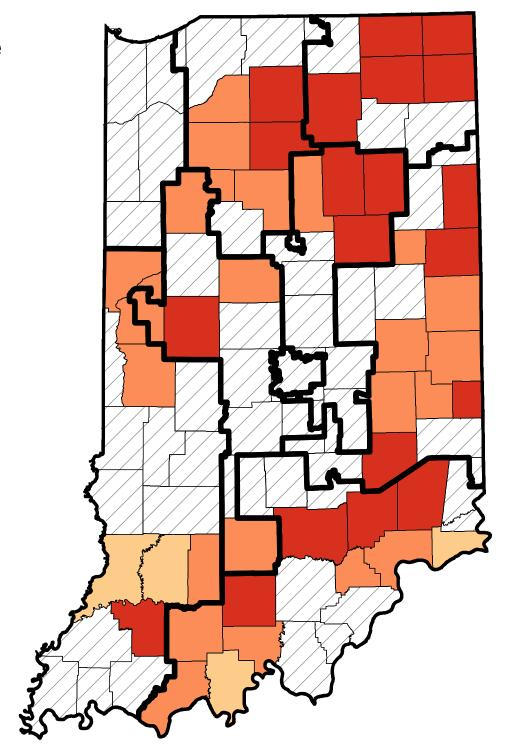




Source of data: Centers for Medicare and Medicaid Services (CMS) data, as of September 2009.

Produced by: RUPRI Center for Rural Health Policy Analysis, 2009. Cartography by: Nicole Vanosdel.





## Percent of Eligible NonmetropolitanMedicare Beneficiaries Enrolled in Private Fee For Service in Indiana, September 2009

## Percent Enrolled By County

No Enrollment

>0% - 3%

4% - 8%

9% - 39%

110th Congressional Districts

Metropolitan Counties

Source of data: Centers for Medicare and Medicaid Services (CMS) data, as of September 2009.

Produced by: RUPRI Center for Rural Health Policy Analysis, 2009. Cartography by: Nicole Vanosdel.

