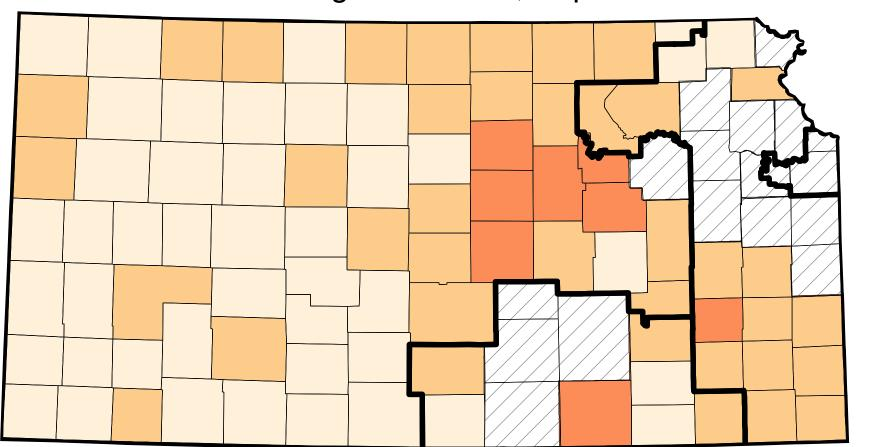
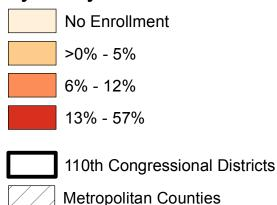
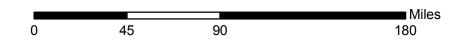
Percent of Eligible Nonmetropolitan Medicare Beneficiaries Enrolled in Medicare Advantage in Kansas, September 2009







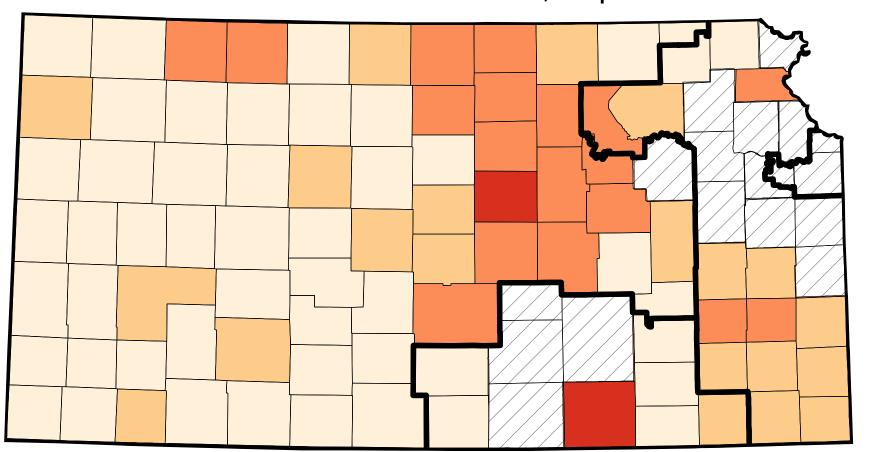


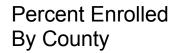
Source of data: Centers for Medicare and Medicaid Services (CMS) data, as of September 2009.

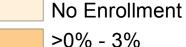
Produced by: RUPRI Center for Rural Health Policy Analysis, 2009.

Cartography by: Nicole Vanosdel.


Percent of Eligible Nonmetropolitan Medicare Beneficiaries Enrolled in Private Fee For Service in Kansas, September 2009

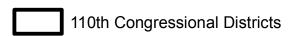

















Source of data: Centers for Medicare and Medicaid Services (CMS) data, as of September 2009.

Produced by: RUPRI Center for Rural Health Policy Analysis, 2009.

Cartography by: Nicole Vanosdel.