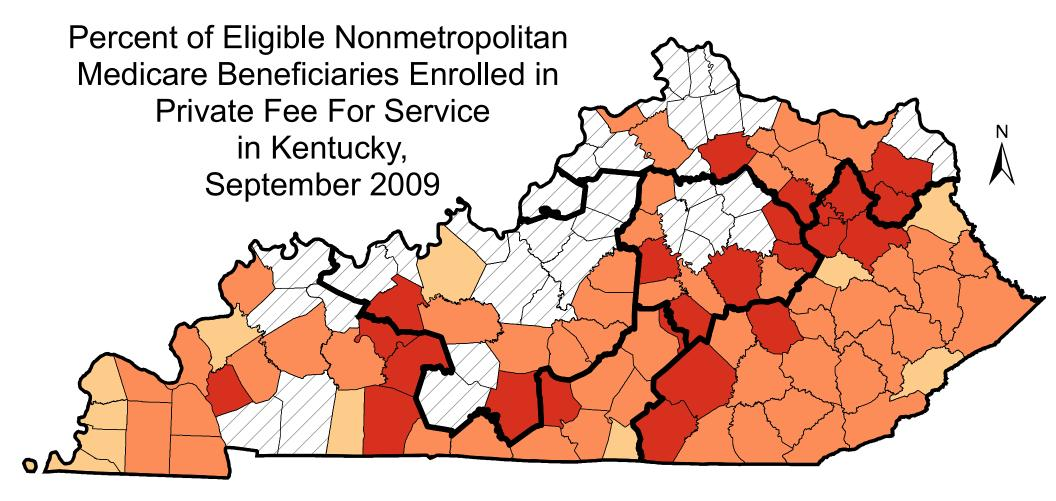
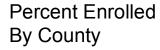


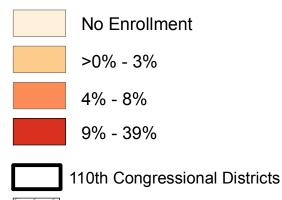
Source of data: Centers for Medicare and Medicaid Services (CMS) data, as of September 2009.

Produced by: RUPRI Center for Rural Health Policy Analysis, 2009.

Cartography by: Nicole Vanosdel.







Metropolitan Counties



Source of data: Centers for Medicare and Medicaid Services (CMS) data, as of September 2009.

Produced by: RUPRI Center for Rural Health Policy Analysis, 2009.

Cartography by: Nicole Vanosdel.