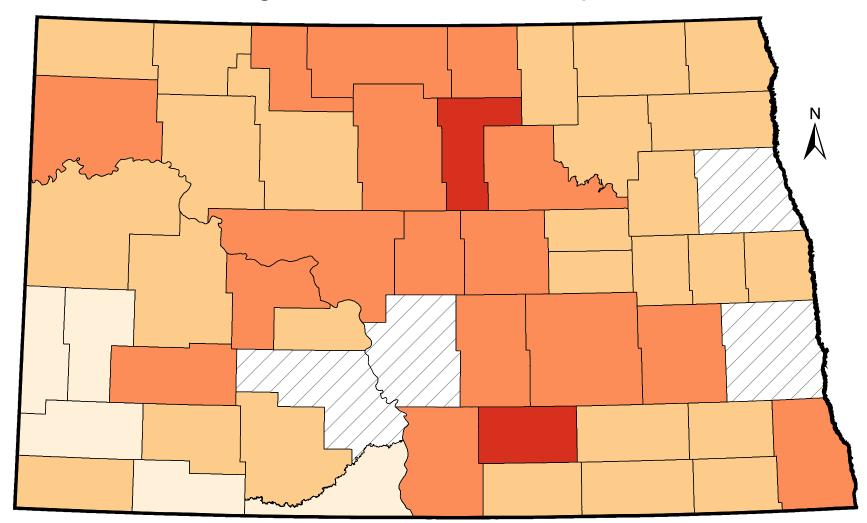
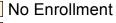
## Percent of Eligible Medicare Beneficiaries Enrolled in Medicare Advantage in North Dakota, September 2009








>0% - 5%

6% - 12%

13% - 57%

110th Congressional Districts

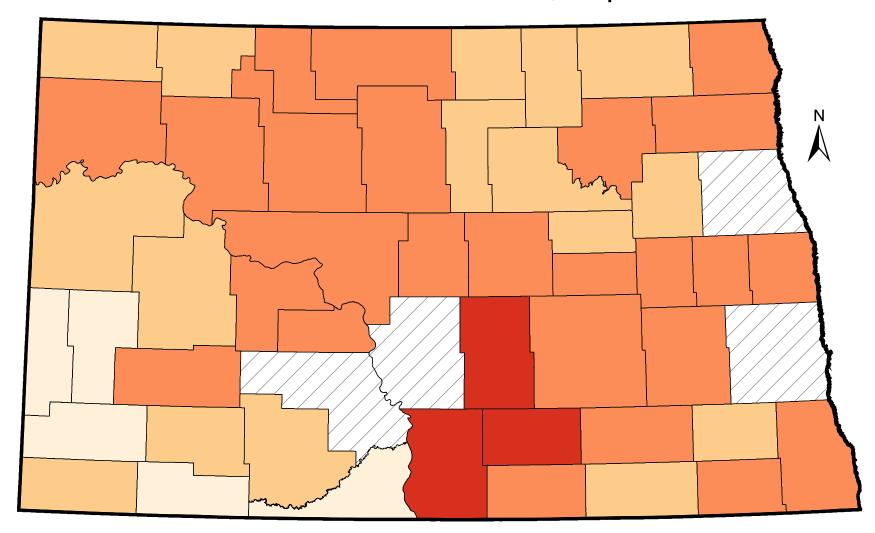
\_\_\_ Metropolitan Counties



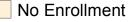
Source of data: Centers for Medicare and Medicaid Services (CMS) data, as of September 2009.

Produced by: RUPRI Center for Rural Health Policy Analysis, 2009. Cartography by: Nicole Vanosdel.

## Percent of Eligible Medicare Beneficiaries Enrolled in Private Fee For Service in North Dakota, September 2009



## Percent Enrolled By County




>0% - 3%

4% - 8%

9% - 39%

110th Congressional Districts

Metropolitan Counties



Source of data: Centers for Medicare and Medicaid Services (CMS) data, as of September 2009.

Produced by: RUPRI Center for Rural Health Policy Analysis, 2009. Cartography by: Nicole Vanosdel.