
Percent of Eligible Nonmetropolitan Medicare Beneficiaries Enrolled in Medicare Advantage in New Hampshire, September 2009


## **Percent Enrolled By County**

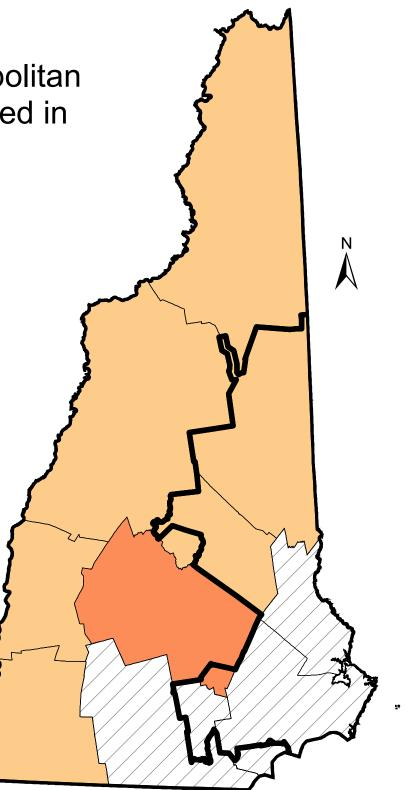


**Metropolitan Counties** 

Source of data: Centers for Medicare and Medicaid Services (CMS) data, as of September 2009.

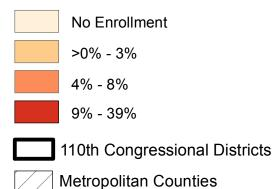
Produced by: RUPRI Center for Rural Health Policy Analysis, 2009. Cartography by: Nicole Vanosdel.





Percent of Eligible Nonmetropolitan Medicare Beneficiaries Enrolled in Private Fee For Service in New Hampshire, September 2009

Percent Enrolled By County



Source of data: Centers for Medicare and Medicaid Services (CMS) data, as of

Produced by: RUPRI Center for Rural Health Policy Analysis, 2009. Cartography by: Nicole Vanosdel.

September 2009.

