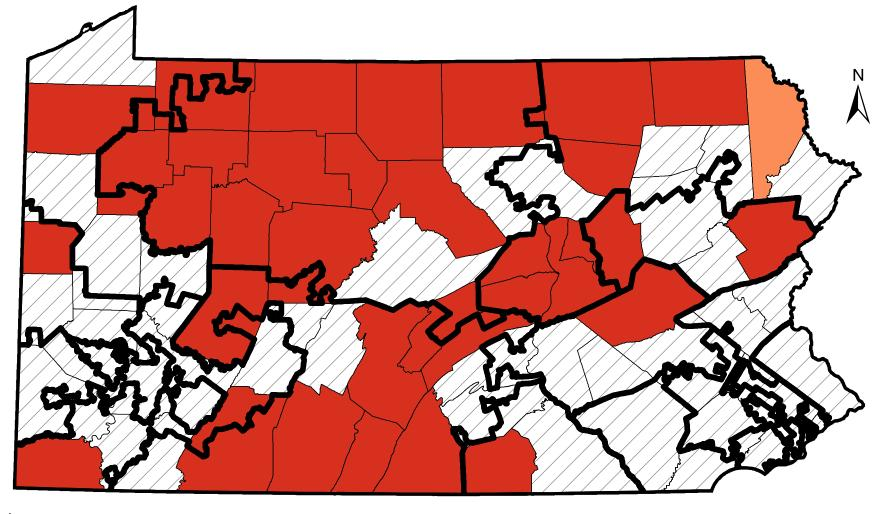
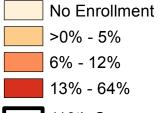
Percent of Eligible Nonmetropolitan Medicare Beneficiaries Enrolled in Medicare Advantage in Pennsylvania, September 2009




Percent Enrolled By County



110th Congressional Districts

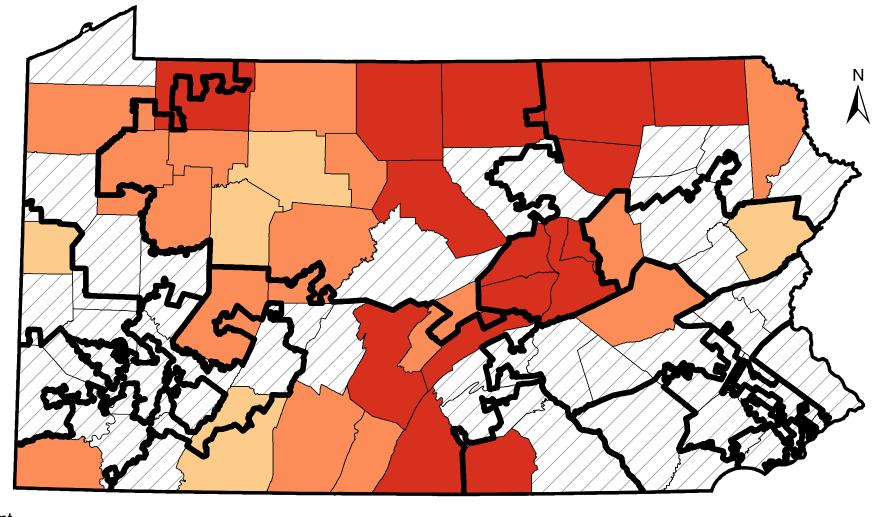
Metropolitan Counties



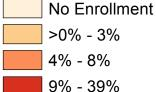
Source of data: Centers for Medicare and Medicaid Services (CMS) data, as of September 2009.

Produced by: RUPRI Center for Rural Health Policy Analysis, 2009. Cartography by: Nicole Vanosdel.

Percent of Eligible Nonmetropolitan Medicare Beneficiaries Enrolled in Private Fee For Service in Pennsylvania, September 2009

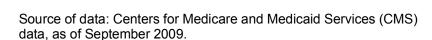


Percent Enrolled By County





Metropolitan Counties



60

30

■ Miles

120

Produced by: RUPRI Center for Rural Health Policy Analysis, 2009. Cartography by: Nicole Vanosdel.