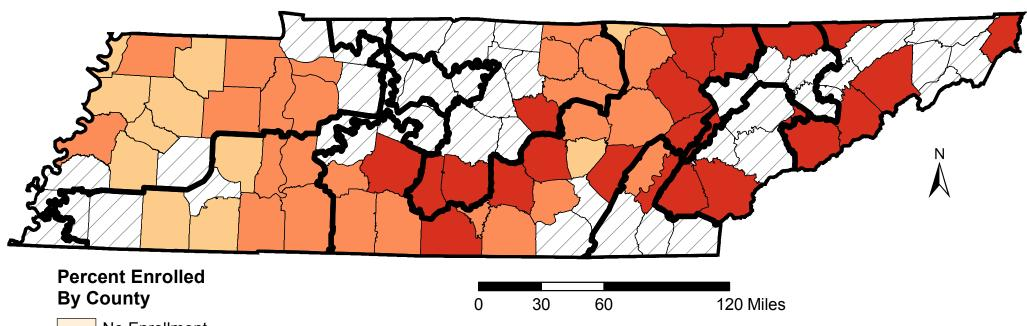
## Percent of Eligible Nonmetropolitan Medicare Beneficiaries Enrolled in Medicare Advantage in Tennessee, September 2009





>0% - 5%

6% - 12%

13% - 57%

110th Congressional Districts

Metropolitan Counties

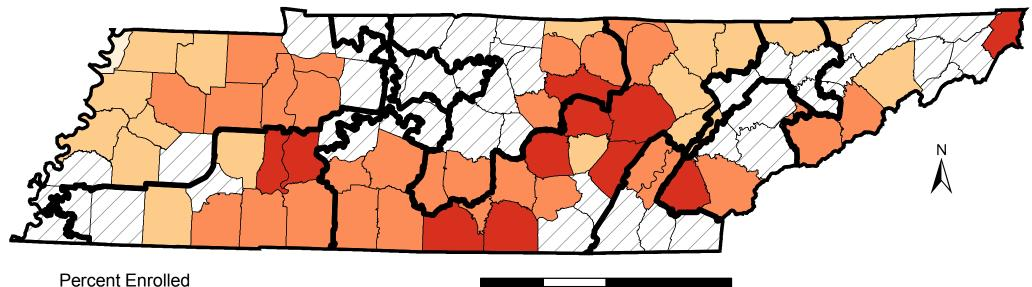


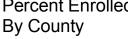
Source of data: Centers for Medicare and Medicaid Services (CMS) data, as of September 2009.

Produced by: RUPRI Center for Rural Health Policy Analysis, 2009.

Cartography by: Nicole Vanosdel.

## Percent of Eligible Nonmetropolitan Medicare Beneficiaries Enrolled in Private Fee For Service in Tennessee, September 2009





No Enrollment

>0% - 3%

4% - 8%

9% - 39%

110th Congressional Districts

Metropolitan Counties



Source of data: Centers for Medicare and Medicaid Services (CMS) data, as of September 2009.

Produced by: RUPRI Center for Rural Health Policy Analysis, 2009.

Cartography by: Nicole Vanosdel.