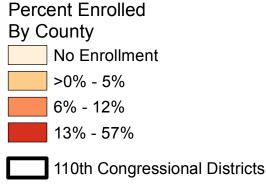
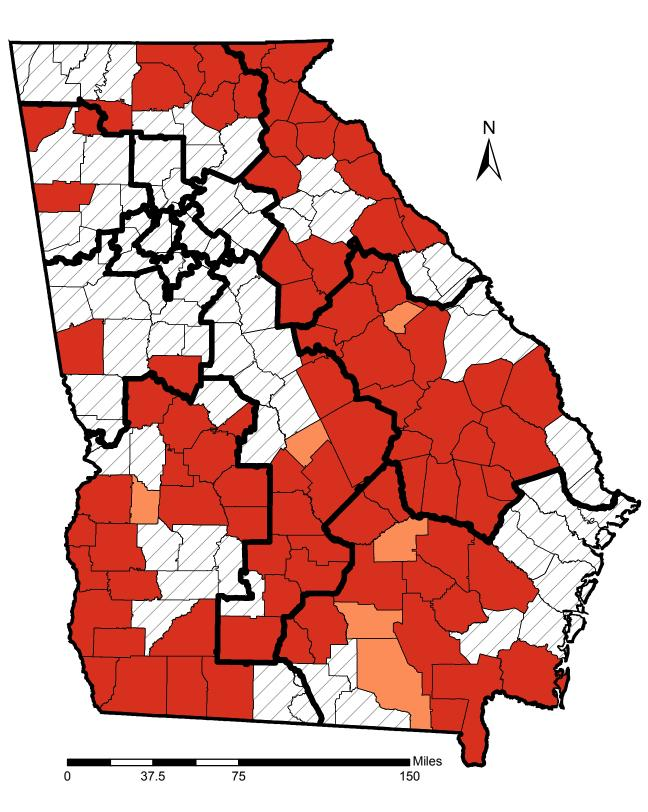
Percent of Eligible Nonmetropolitan Medicare **Beneficiaries Enrolled in** Medicare Advantage in Georgia, September 2010



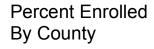
Metropolitan Counties


Source of data: Centers for Medicare and Medicaid Services (CMS) data, as of September 2010.

Produced by: RUPRI Center for Rural Health Policy Analysis, 2010. Cartography by: Nicole Vanosdel.



Percent of Eligible Nonmetropolitan Medicare **Beneficiaries Enrolled in Private Fee For Service** in Georgia, September 2010





9% - 39%



110th Congressional Districts

Metropolitan Counties

Source of data: Centers for Medicare and Medicaid Services (CMS) data, as of September 2010.

Produced by: RUPRI Center for Rural Health Policy Analysis, 2010. Cartography by: Nicole Vanosdel.

