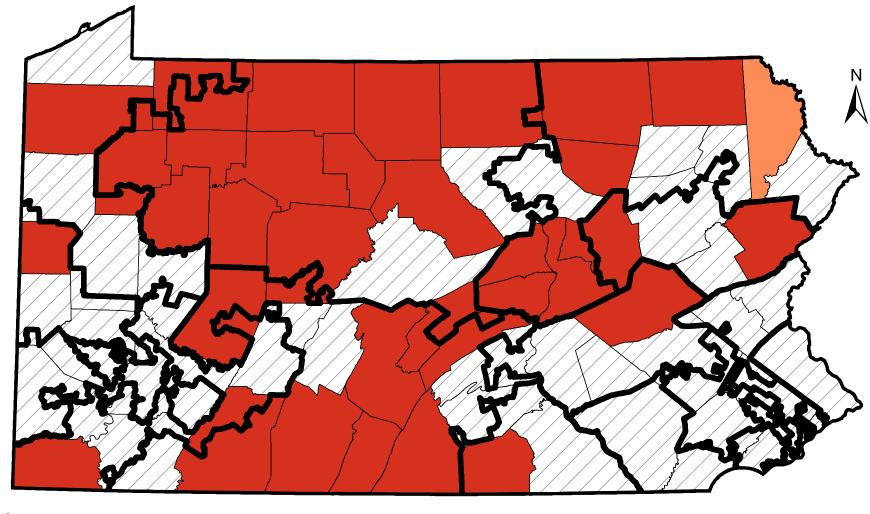
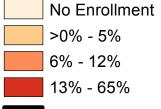
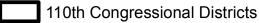
## Percent of Eligible Nonmetropolitan Medicare Beneficiaries Enrolled in Medicare Advantage in Pennsylvania, September 2010

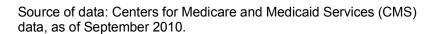


Percent Enrolled By County





Metropolitan Counties



60

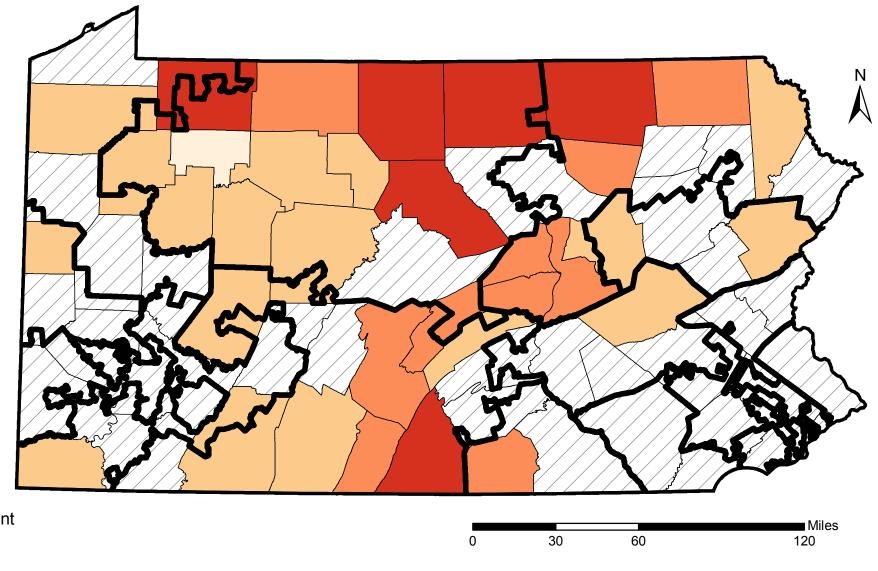
30

Miles

120

Produced by: RUPRI Center for Rural Health Policy Analysis, 2010. Cartography by: Nicole Vanosdel.

## Percent of Eligible Nonmetropolitan Medicare Beneficiaries Enrolled in Private Fee For Service in Pennsylvania, September 2010



Percent Enrolled By County



>0% - 3%

4% - 8%

9% - 39%

110th Congressional Districts

Metropolitan Counties

Source of data: Centers for Medicare and Medicaid Services (CMS) data, as of September 2010.

Produced by: RUPRI Center for Rural Health Policy Analysis, 2010. Cartography by: Nicole Vanosdel.